Folate Intake and the Risk of Breast Cancer: A Dose-Response Meta-Analysis of Prospective Studies



Yu-Fei Zhang¹⁹, Wei-Wu Shi²⁹, Hong-Fang Gao¹⁹, Li Zhou¹⁹, An-Ji Hou¹, Yu-Hao Zhou³*

1 Department of Oncology, Shanghai Seventh People's Hospital, Shanghai, China, 2 Medical Research Center, Taizhou Hospital of Zhejiang Province, Wenzhou Medical College, Linhai, Zhejiang, China, 3 Department of Rehabilitation Institute, Shanghai Seventh People's Hospital, Shanghai, China

Abstract

Background: Previous observational studies regarding the existence of an association between folate intake and the risk of breast cancer have been inconsistent. This study aimed to summarize the evidence regarding this relationship using a dose-response meta-analytic approach.

Methodology and Principal Findings: We performed electronic searches of the PubMed, EmBase, and Cochrane Library databases to identify studies published through June 2013. Only prospective observational studies that reported breast cancer effect estimates with 95% confidence intervals (CIs) for more than 2 folate intake categories were included. We excluded traditional case-control studies because of possible bias from various confounding factors. Overall, we included 14 prospective studies that reported data on 677,858 individuals. Folate intake had little effect on the breast cancer risk (relative risk (RR) for highest versus lowest category = 0.97; 95% CI, 0.90–1.05; P = 0.451). Dose-response meta-analysis also suggested that a 100 μ g/day increase in folate intake had no significant effect on the risk of breast cancer (RR = 0.99; 95% CI, 0.98–1.01; P = 0.361). Furthermore, we used restricted cubic splines to evaluate the nonlinear relationship between folate intake and the risk of breast cancer, and discovered a potential J-shaped correlation between folate intake and breast cancer risk; however, the breast cancer risk increased significantly with a daily folate intake >400 μ g.

Conclusion/Significance: Our study revealed that folate intake had little or no effect on the risk of breast cancer; moreover, a dose-response meta-analysis suggested a J-shaped association between folate intake and breast cancer.

Citation: Zhang Y-F, Shi W-W, Gao H-F, Zhou L, Hou A-J, et al. (2014) Folate Intake and the Risk of Breast Cancer: A Dose-Response Meta-Analysis of Prospective Studies. PLoS ONE 9(6): e100044. doi:10.1371/journal.pone.0100044

Editor: Robert K. Hills, Cardiff University, United Kingdom

Received October 10, 2013; Accepted May 22, 2014; Published June 16, 2014

Copyright: © 2014 Zhang et al. This is an open-access article distributed under the terms of the Creative Commons Attribution License, which permits unrestricted use, distribution, and reproduction in any medium, provided the original author and source are credited.

Funding: This study was funded by the academic pacemaker programming in health systems, Pudong New Area, Shanghai (PWRD2012-12), Fund being innovative of science and technology development fund, Pudong New Area, Shanghai (PKJ2012-Y04) and the medicant project of Shuguang foundation of Chinese medical development office in Shanghai (2012JJHM012). The funders had no role in study design, data collection and analysis, decision to publish, or preparation of the manuscript.

Competing Interests: The authors have declared that no competing interests exist.

* Email: zhou_ly@126.com

9 These authors contributed equally to this work.

Introduction

Given its role as a modulator of DNA synthesis, repair, and methylation, folate was hypothesized to reduce the risk of breast cancer [1]. The importance of these processes in cell growth and development led to investigations of the consequences of either low or high folate intake on cancer development [2]. The results of several studies suggested that increased folate intake was associated with an increased prostate cancer risk [3] but significantly reduced risks of esophageal, stomach, pancreatic [4], and colorectal cancers [5]. However, data regarding the subsequent effects of folate intake on breast cancer are limited and inconclusive.

A meta-analysis [6] based on 9 prospective studies and 14 casecontrol studies suggested no clear association between the folate intake or blood folate levels and the risk of breast cancer; however, folate appeared to significantly counteract the increased risk of breast cancer associated with moderate or high levels of alcohol consumption. It is particularly important to clarify the optimal daily folate intake level with respect to the general population, as this level has yet not been definitively determined. Furthermore, additional unanswered questions remain, including whether associations differ according to follow-up duration, and alcohol intake.

Folate intake has been studied in numerous prospective studies of primary breast cancer prevention and, in the present study, we attempted a large-scale examination of these available prospective studies to update the results and determine the association between folate intake and the risk of breast cancer. Furthermore, we performed a dose-response meta-analysis to quantitatively determine the optimal folate intake level with respect to the general population.

Methods

Data Sources, Search Strategy, and Selection Criteria

This review was conducted and reported according to the Preferred Reporting Items for Systematic Reviews and Meta-Analysis Statement [7] issued in 2009 (Checklist S1).

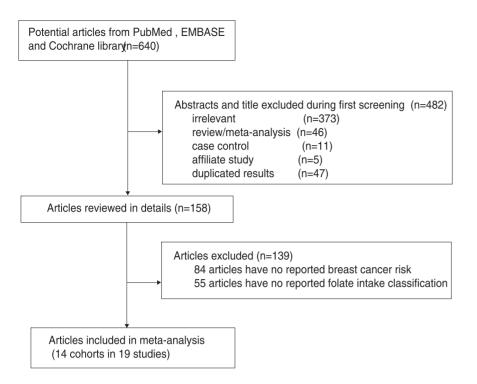


Figure 1. Flow diagram of the literature search and studies selection process. doi:10.1371/journal.pone.0100044.g001

Any prospective study that examined the relationship between folate intake and breast cancer was eligible for inclusion in our study, and no restrictions were placed on the publication language or status (published, in press, or in progress). We searched the PubMed, EmBase, and Cochrane Library electronic databases for articles published through June 2013 using the following search terms ("folate" OR "folic acid") AND ("cancer" OR "neoplasm" OR "carcinoma") AND ("cohort" OR "cohort studies" OR "nest case-control studies"). We also conducted manual searches of the reference lists from all relevant original and review articles to identify additional eligible studies. The medical subject headings, methods, patient populations, designs, exposures, and outcome variables of these articles were used to identify the relevant studies. Two of the authors (HFG and YFZ) conducted this literature search independently, according to a standardized approach. Any inconsistencies between the 2 authors were settled by the primary author (YHZ) until a consensus was reached. Studies were eligible for inclusion if the following criteria were met: (1) the study had a prospective design (prospective cohort or nested prospective casecontrol study); (2) the study investigated the association between folate intake and the risk of breast cancer; and (3) the authors reported the effect estimates (risk ratio [RR], hazard ratio [HR], or odds ratio [OR]) and 95% confidence intervals (CIs) for comparisons of highest and lowest category folate intake and included >2 folate intake categories. We excluded all case-control studies because various confounding factors could have biased the results.

Data Collection and Quality Assessment

The collected data included the first author's or study group's name, publication year, country, study design, folate exposure assessment, sample size, age at baseline, follow-up duration, effect estimate and 95% CI, comparison categories, and covariates in the fully adjusted model. We also extracted the numbers of cases/ persons or person-years, the effects of the different exposure categories, and the 95% CIs. For studies that reported several multivariable adjusted-effect estimates, we selected the effect estimate that had been maximally adjusted with respect to potential confounders.

The highly comprehensive Newcastle-Ottawa Scale (NOS) [8], which has been partially validated for quality evaluations of observational studies in meta-analyses, was used to evaluate the methodological quality [9]. The NOS is based on the following 3 subscales: selection (4 items), comparability (1 item), and outcome (3 items). A "star system" (range, 0–9) was developed for assessment purposes (Table S1). The data extraction and quality assessments were conducted independently by 2 authors (HFG and LZ). The information was examined and adjudicated independently by an additional author (YHZ) with reference to the original studies.

Statistical Analysis

We examined the relationship between folate intake and the risk of breast cancer on the basis of the effect estimates (RR or HR) and 95% CI published in each study. We first used the randomeffects model [10,11] to calculate the summary RRs and 95% CIs for highest versus lowest category folate intake levels. Second, we transformed category-specific risk estimates into RR estimates associated with an increase in folate intake of 100 μ g/day by using the method of generalized least squares for trend estimation [12]. These estimates were calculated by assuming a linear relationship between the natural logarithm of RR and increasing folate intake. The value assigned to each folate category was the mid-point for closed categories and the median for open categories (assuming a normal distribution for folate intake). We combined the RRs for each 100 $\mu g/day$ increase in folate intake by using the results of a random-effect meta-analysis [10]. Third, We conducted a doseresponse random-effects meta-analysis of the correlated natural logs of the RRs or HRs across all folate intake categories [12,13]. To derive the dose-response curve, we modeled folate using

Study Assessment		Study		Sample Age at Effect	Age at	Effect	Comparison	Follow-up	Covariates in fully
Study	Country	design	of exposure	size	baseline	estimate	categories∧	(year)	adjusted model
Zhang S 1999 [18–19]	SU	Cohort	FFQ	888 18	30-55	RR	>600 vs 150–299 ug/d	16.0	Age, length of follow-up, total energy intake, parity, age at first birth, history of BC in mother or a sister, history of benjon BC, alcohol intake, BMI at age 18 years, weight change from age 18 years, weight, age at menopause, HRT use, and beta-carotene
Rohan TE 2000 [20]	Canada	Cohort	FFQ	56837	9N	RR	>354.28 vs < 224.78 ug/d	8.0	Energy intake, age, age at menarche, number of live births, menopausal status, family history of BC in a first-degree relative, practice of breast self-examination, alcohol consumption, randomization group, and study center.
Sellers TA 2001 [21–22]	N	Cohort	ĘĘ	34387	62.0	RR	>294 vs <172 ug/d	12.0	Age, education, family history of BC, age at menarche, age at menopause, oral contraceptive use, HRT, parity, age at first birth, BMI, waist-to-hip ratio, height, BMI at age 18, alcohol, smoking, PA, and other B vitamins
Feigelson HS 2003 [23–24]	ns	Cohort	FQ	66561	4087	ЯЯ	>918.9 vs <192.2 ug/d	14.0	Age, includes ethanol, dietary folate, methionine, multivitamin use, race, education, first-degree family history of BC, history of breast lump, mammographic history, HRT use, parity and age at first birth, age at menopause, age at menarche, PA, BMI, adult weight gain, and energy
Baglietto L 2005 [25–26]	Anglo- Australian	Cohort	FFQ	17447	40-69	光	400 vs 200 ug/d	13.8	Total energy and folate intake and fitted as linear variable in Cox's proportional hazard model with age as time metric.
Stolzenberg-Solomon RZ 2006 [27]	SU	Cohort	FIQ	25400	55-74	Η̈́	>853.0 vs <335.5 ug/d	8.6	Energy, education, HRT, mammography screening history, birth control pill use, history of benign breast disease, family history of BC, age at menarche, age at menopause, and age at first birth and number of live births.

Study	Country	Study design	Assessment of exposure	Sample size	Age at baseline	Effect estimate	Comparison categories [∧]	Follow-up (year)	Covariates in fully adjusted model
Lajous M 2006 [28]	French	Cohort	FFQ	62739	40-65	КК	522 vs 296 ug/d	0.6	Age, two-year follow-up period, region of residence, years of education, family BC, history of benign breast disease, age at menarche, parity, breastfeeding, years since last use of oral years since last use of oral contraceptives, age at menopause, years of HRT use, regular mammographic evaluation, height in cm, BMI, vitamin supplement use, alcohol intake and PA.
Tjønneland A 2006 [29–30]	Denmark	Nest case control	FFQ	24697	50-64	RR	>400 vs <300 ug/d	4.7	Vitamin C, total energy, school education, BMI, parous/nulliparous and number of births, age at birth of first child, history of benign breast tumour surgery.
Ericson U 2007 [31]	Sweden	Cohort	FFQ	11699	>50	Н	456 vs 160 ug/d	9.5	Weight, height, leisure-time PA, household work, smoking, socioeconomic status, age at menopause, HRT, and alcohol intake.
Larsson SC 2008 [32]	Sweden	Cohort	FFQ	61433	40-70	RR	>277 vs <200 ug/d	17.4	Age, education, body mass index, height, parity, age at first birth, age at menarche, age at menopause, use HRT, family history of breast cancer, history of benign breast disease, and intakes of alcohol and total energy
Lih J 2008 [33]	Ŋ	Nest case control	FO	28345	>45	ЯЯ	>582 vs <263.9 ug/d	0.11	Matching variables, age, randomized treatment assignment, BMI, family history of BC in a first-degree relative, history of benign breast disease, smoking, PA, alcohol consumption, age at menarche, age at menopause, parity, and age at first birth.
Maruti SS 2009 [34]	US	Cohort	FFQ	35023	50–76	RR	541 vs 210 ug/d	5.0	Age, race, family history of BC, mammography within 2 y preceding baseline, history of breast biopsy, age at menorche, age at first birth, age at menopause, years of HRT use, BMI, height, total PA, and alcohol intake in the past year,

4

Study	Country	Study design	Assessment of exposure	Sample size	Age at baseline	Effect estimate	Comparison categories [∧]	Follow-up (year)	Covariates in fully adjusted model
Duffy CM 2009 [35]	S	Cohort	FFQ	88530	50-79	뚯	>642 vs <227.6 ug/d	S. S.	Tobacco consumption, BMI, history of breast biopsy, number of pregnancies, ever breast fed, family history, previous combined HRT use, age at menarche, age at menopause.
Shrubsole MJ 2011 [36]	China	Cohort	FFQ	74942	40-70	Н	404 vs 194 ug/d	12.0	Age at baseline, age at menarche, parity, age at first livebirth, educational attainment, PA, use of a B vitamin supplement, height, and total daily intakes of energy, vegetables, fat, and menopausal status

Folate Intake and Risk of Breast Cancer

restricted cubic splines with 3 knots at fixed distribution percentiles of 10%, 50%, and 90% [12]. This method required knowledge of the distributions of cases and persons or person-years and effect estimates (RRs or HRs) along with the variance estimates for at least 3 quantitative exposure categories.

Inter-study heterogeneity was investigated with the Q statistic, and we considered P-values< 0.10 as indicative of significant heterogeneity [14,15]. Breast cancer subgroup analyses were conducted on the basis of the country, study design, sample size, effect estimate (HR or RR), follow-up duration, adjusted alcohol intake, and alcohol intake. We also performed a sensitivity analysis by removing each individual study from the meta-analysis.

Several methods were used to evaluate the potential publication bias. Funnel plots for the risk of breast cancer were visually inspected. The Egger [16] and Begg [17] tests were also used to statistically assess the publication bias with respect to the breast cancer incidence. All reported P values were 2-sided, and P values<0.05 were considered statistically significant for all included studies. STATA software (version 12.0; Stata Corporation, College Station, TX, USA) was used to perform the statistical analyses.

Results

The results of the study-selection process are shown in Figure 1. We identified 640 articles during our initial electronic search, of which 482 were excluded as duplicates or irrelevant studies. A total of 158 potentially eligible studies were thus selected. After a detailed evaluation, 14 cohorts from 19 studies [18–36] were selected for the final meta-analysis. A manual search of the reference lists of these studies did not yield any new eligible studies. The general characteristics of the included studies are presented in Table 1.

Of the 14 included cohorts (for a total of 677,858 individuals), 12 cohorts were from 16 prospective cohort studies [18– 28,31,32,34,36] and 2 cohorts were from 3 nested case-control studies [29,30,33]. The participant follow-up period ranged 4.7– 17.4 years and the number of individuals per study ranged 11,699–88,818. Seven cohorts [18,19,21–24,27,33–35] were based in the US, 5 [25,26,28–32] in Europe, 1 [20] in Canada, and 1 [36] in China. The study quality was assessed according to the NOS [8] (Table S1). Herein, we considered a study with a score \geq 7 to be high quality. Overall, 3 cohorts [20,23,24,31] had scores of 9, 9 cohorts [18,19,21,22,25,30,32,34,36] had scores of 8, 1 cohort [33] had a score of 7, and 1 cohort [35] had a score of 6.

After pooling the included studies, the summary RR revealed that folate intake was not associated with breast cancer (RR for highest versus lowest category = 0.97; 95% CI, 0.90–1.05; P = 0.451; Figure 2); however, evidence of potentially significant heterogeneity was noted (I² = 57.5%; P = 0.004). Consequently, a sensitivity analysis was conducted and after sequentially excluding each study from the pooled analysis, the conclusion was not found to be affected by the exclusion of any specific study. The dose-response meta-analysis findings did not suggest any association between the risk of breast cancer and a 100 µg/day increase in folate intake (RR, 0.99; 95% CI, 0.98–1.01; P = 0.361; Figure 3), with substantial heterogeneity across studies (I² = 66.2%; P < 0.001).

All studies were included in the dose-response meta-analysis of the relationship between folate intake and the risk of breast cancer. As shown in Figure 4 and by the P-value for nonlinearity (P=0.007), we discovered evidence of a nonlinear relationship between folate intake and the risk of breast cancer. A daily folate intake of 200–320 µg was associated with reduced the risk of

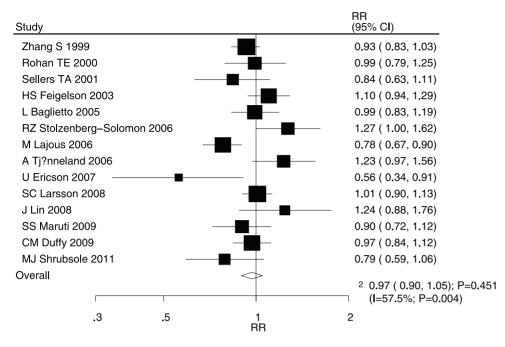


Figure 2. Relative risk estimates of breast cancer for highest versus lowest folate intake category. doi:10.1371/journal.pone.0100044.g002

breast cancer. This potential preventive effect was refuted up to a daily folate intake of 320 μ g, and a small effect and borderline statistical significance was maintained up to a daily folate consumption of 400 μ g; however, daily folate intake levels > 400 μ g was associated with increased the risk of breast cancer.

A heterogeneity assessment of this analysis yielded a P-value < 0.10. Accordingly, we conducted subgroup analyses to minimize heterogeneity among the included studies. Overall, we noted that folate intake level was associated with a reduced breast cancer risk if the patients had a daily alcohol intake >10 g (RR for highest

versus lowest category = 0.64; 95% CI: 0.43–0.97). Conversely, folate intake was associated with an increased risk of breast cancer when nested case-control studies were included (RR for highest versus lowest category = 1.23; 95% CI: 1.01–1.50; Figure 5). Furthermore, Subgroup analysis revealed that a 100 μ g/day increment in folate intake was also associated with increased breast cancer risk (RR = 1.04; 95% CI: 1.01–1.07; Figure 5) when nested case-control studies were included. No other significant differences were identified with respect to the effects of increased folate intake in association with additional factors.

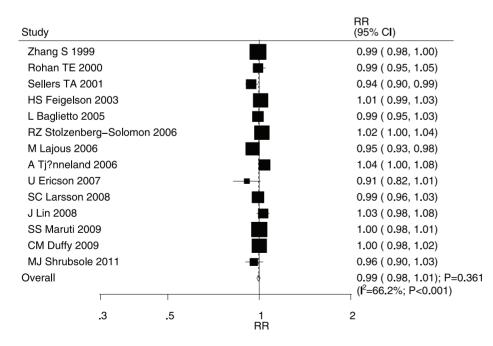


Figure 3. Dose-response meta-analysis for per 100 μ g/day increment in folate intake for breast cancer. doi:10.1371/journal.pone.0100044.g003

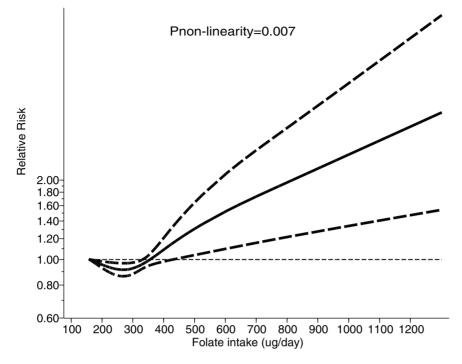


Figure 4. Dose-response relations between folate intake and relative risks of breast cancer. doi:10.1371/journal.pone.0100044.g004

A review of the funnel plots did not rule out the possibility of publication bias with respect to breast cancer (Figure 6). However, the Egger [16] and Begg [17] test results did not show any evidence of publication bias, P = 0.936 and P = 0.913 for highest versus lowest category folate intake, respectively, and P = 0.576 and P = 0.274 for a 100 µg/day increment in folate intake, respectively.

Discussion

The current meta-analysis evaluated prospective studies to explore all possible correlations between folate intake and the risk of breast cancer. This large quantitative study included 677,858 individuals from 12 prospective cohort studies and 2 nested casecontrol studies with a broad population range. The findings from our current meta-analysis suggest that there are no effects of increased folate intake on the incidence of breast cancer.

A previous meta-analysis [6] of observational studies (cohort studies, nested case-control studies, and case-control studies) suggested that folate intake or blood folate levels had no effect on the risk of breast cancer and that adequate folate intake significantly reduced the risk of breast cancer in individuals with moderate or high levels of alcohol consumption. However, the various confounding factors present in case-control studies could lend bias to the results. Furthermore, the cutoff points for the folate intake categories differed among the studies. Finally, we also reported the association between folate intake and breast cancer in some specific subsets. Another meta-analysis of randomized controlled trials that was published by the B-Vitamin Treatment Trialists' Collaboration [37] suggested that folic acid supplementation did not affect the risk of breast cancer. An inherent limitation of the earlier meta-analysis was that the included trials had been designed to evaluate the effects of folic acid supplementation on cardiovascular or other outcomes rather than cancerrelated outcomes; additionally, the results had been derived from very few cases and should thus have been considered preliminary

results. Furthermore, the follow-up duration was insufficiently long to demonstrate a clinical benefit and thus always yielded broad confidence intervals (i.e., no statistically significant difference). Thus far, no study has confirmed the association between folate intake and the risk of breast cancer. Therefore, we conducted a dose-response meta-analysis of the existing prospective studies in order to identify the optimal folate intake dose.

Most of our findings agreed with those of a recently published large cohort study conducted in the US [18]; that prospective study included 88,818 individuals and found that participants who consumed $>600 \ \mu g$ of folate per day exhibited a 7% decrease in the risk of breast cancer when compared with individuals who consumed 150-299 µg of folate per day, although this decrease was not statistically significant. Furthermore, adequate folate intake might reduce the excess risk of breast cancer associated with alcohol consumption. Rohan et al. [20] also suggested that increased folate intake did not affect the overall risk of breast cancer but significantly reduced the risk of breast cancer in participants with a daily alcohol consumption level >14 g. Our current study also indicated that increased folate intake level had no significant effect on the overall risk of breast cancer but that folate might play an important role with respect to the risk of breast cancer in participants with high alcohol consumption levels. Possible reasons for these findings might include the different folate intake category cutoff points among the studies as well as data collection methods that only compared the breast cancer risks at highest and lowest category folate intake levels. Furthermore, because folate could potentially promote tumor cell growth, high blood folate levels might be associated with an increased risk of breast cancer [38,39].

No significant difference was observed between increased folate intake and the risk of breast cancer. However, several studies that were included in our meta-analysis reported inconsistent results. Lajous et al. [28] indicated that folate intake level was associated with a reduced risk of breast cancer (highest versus lowest A. Subgroup analysis for highest versus lowest folate intake category for breast cancer

Study				RR (95% Cl)
Country				
US				1.01 (0.91, 1.11)
Other				0.92 (0.81, 1.06)
Study desig	In			
Cohort stu	Jdy		-	0.95 (0.87, 1.02)
Nest case	e-contrb		∎	1.23 (1.01, 1.50)
Sample Siz	е			
>50000				0.94 (0.87, 1.03)
<50000			#	1.01 (0.86, 1.18)
Effect estim	ate			
RR				0.97 (0.89, 1.07)
HR				0.94 (0.79, 1.13)
Duration of	follow-up			
more thar	n 10 years			0.98 (0.91, 1.06)
less than	10 years			0.96 (0.82, 1.12)
Adjusted alo	cohol intake			
yes				0.94 (0.85, 1.03)
no				1.04 (0.90, 1.19)
	Γ	I		
	.3	.5	1 RR	2

B. Subgroup analysis for per 100 ug/day increment in folate for breast cancer.

Study				RR (95% C)
Country				
US				1.00 (0.99, 1.01)
Other			-	0.98 (0.95, 1.01)
Study de	esign			
Cohort s	tudy			0.99 (0.98, 1.00)
Nest cas	e-control stu	dy		1.04 (1.01, 1.07)
Sample	Size			
>50000				0.99 (0.97, 1.00)
<50000				1.00 (0.98, 1.02)
Effect es	stimate			
RR				0.99 (0.98, 1.01)
HR				1.00 (0.97, 1.02)
Duration	of follow-u	р		
more tha	an 10 yea s			0.99 (0.98, 1.01)
less thar	n 10 yeasr		•	1.00 (0.97, 1.02)
Adjusted	alcohol int	ake		
yes				0.99 (0.97, 1.00)
no			•	1.01 (0.99, 1.03)
				1.00 (0.99, 1.00)
	Τ			<u>T</u>
	.3	.5	1 RR	2

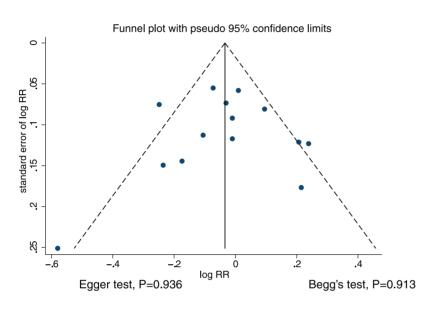
Figure 5. Subgroup analysis for breast cancer. doi:10.1371/journal.pone.0100044.g005

category). Furthermore, Ericson et al. [31] also suggested that folate intake was associated with reduced the risk of breast cancer by 44% (highest versus lowest category). However, those 2 cohorts had low power with which to detect the interaction between folate and alcohol intake and, moreover, most of the women in those cohorts consumed alcohol whereas few used folate supplements. These 2 factors could possibly explain why those studies found that folate exhibited an overall protective effect against breast cancer.

In restricted cubic splines analysis, we identified a potential nonlinear relationship between folate intake and breast cancer suggestive of an association between a daily folate intake of 200– 320 μ g and a lower breast cancer risk; however, a daily folate intake >400 μ g appeared to significantly increase the risk of breast cancer. A possible explanation for this finding is that folate normally acts as a modulator of DNA synthesis, repair, and methylation [1] but at a daily folate intake >400 μ g levels, folate might affect endothelial function and support cell growth [40].

A subgroup analysis suggested that increased folate intake was associated with reduced the risk of breast cancer in patients with a daily alcohol consumption level >10 g. Several studies [18–20] included in our analysis reported results consistent with this finding. Furthermore, folate intake was associated with increased

A Funnel plot for high versus low folate intake for breast cancer



B. Funnel plot for per 100 ug/day increment in folate for breast cancer.

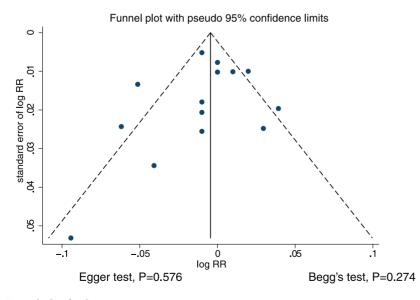


Figure 6. Funnel plot for breast cancer. doi:10.1371/journal.pone.0100044.g006

the risk of breast cancer when we pooled the nested case-control studies. However, this conclusion might have been unreliable because smaller cohorts were included in that subset. Therefore, we simply reported the relative result and thus provided a synthetic and comprehensive review.

Two strengths of our study should be highlighted. First, only prospective studies were included; this restriction should have eliminated selection and recall biases, which might have been of concern with regard to the retrospective case-control studies. Second, the dose-response analysis included a broad folate intake range, thus allowing an accurate assessment of the dose-response relationship between folate intake and the risk of breast cancer.

The limitations of our study were as follows: (1) publication bias is an inevitable problem in meta-analyses of published studies; (2) data regarding breast cancer in premenopausal or postmenopausal women were unavailable; and (3) the analysis used pooled data (individual data were not available), which restricted us from performing a more detailed relevant analysis and obtaining more comprehensive results.

The results of this study suggest that increased folate intake has no significant effect on the risk of breast cancer. According to our dose-response meta-analysis, a daily folate intake of $200-320 \ \mu g$

References

- Mason JB, Levesque T (1996) Folate effects on carcinogenesis and the potential for cancer chemoprevention. Oncology 10: 1727–1736.
- Choi SW, Mason JB (2002) Folate status: effects on pathways of colorectal carcinogenesis. J Nutr 132: 2413S–8S.
- Collin SM, Metcalfe C, Refsum H, Lewis SJ, Zuccolo L, et al (2010) Circulating Folate, Vitamin B12, Homocysteine, Vitamin B12 Transport Proteins, and Risk of Prostate Cancer: a Case-Control Study, Systematic Review, and Metaanalysis. Cancer Epidemiol Biomarkers Prev 19; 1632–42.
- Larsson SC, Giovannucci E, Wolk A (2006) Folate Intake, MTHFR Polymorphisms, and Risk of Esophageal, Gastric, and Pancreatic Cancer: A Meta-analysis. GASTROENTEROLOGY 131: 1271–1283.
- Kennedy DA, Stern SJ, Moretti M, Matok I, Sarkar M, et al (2011) Folate intake and the risk of colorectal cancer: A systematic review and meta-analysis. Cancer Epidemiol 35: 2–10.
- Larsson SC, Giovannucci E, Wolk A (2007) Folate and Risk of Breast Cancer: A Meta-analysis. J Natl Cancer Inst 99: 64–76.
- Moher D, Liberati A, Tetzlaff J, PRISMA Group (2009) Preferred Reporting Items for Systematic Reviews and Meta-Analyses: The PRISMA Statement. Plos Medicine 6: e1000097.
- Wells G, Shea B, O'Connell D (2009) The Newcastle-Ottawa Scale (NOS) for assessing the quality of nonrandomised studies in meta-analyses. Ottawa (ON): Ottawa Hospital Research Institute. Available: http://www.ohri.ca/programs/ clinical_epidemiology/oxford.htm.
- Higgins JP, Green S (2011) Cochrane Handbook for Systematic Reviews of Interventions, Version 5.1.0; Available: www.cochrane-handbook.org.
- DerSimonian R, Laird N (1986) Meta-analysis in clinical trials. Control Clin Trials 7: 177–88.
- Ades AE, Lu G, Higgins JP (2005) The interpretation of random-effects metaanalysis in decision models. Med Decis Making 25: 646–54.
- Orsini N, Bellocco R (2006) Generalized least squares for trend estimation of summarized dose-response data. Stata J 6: 40–57.
- Greenland S, Longnecker MP (1992) Methods for trend estimation from summarized dose-response data, with applications to meta-analysis. Am J Epidemiol 135: 1301–09.
- Decks JJ, Higgins JPT, Altman DG (2008) Analyzing data and undertaking meta-analyses. In: Higgins J, Green S, eds. *Cochrane Handbook for Systematic Reviews* of Interventions 5.0.1. Oxford, UK: The Cochrane Collaboration: chap 9.
- Higgins JPT, Thompson SG, Deeks JJ, Altman DG (2003) Measuring inconsistency in meta-analyses. BMJ 327: 557–60.
- Egger M, Davey Smith G, Schneider M, Minder C (1997) Bias in meta-analysis detected by a simple, graphical test. BMJ 315: 629–34.
- Begg CB, Mazumdar M (1994) Operating characteristics of a rank correlation test for publication bias. Biometrics 50: 1088–1101.
- Zhang S, Hunter DJ, Hankinson SE, Giovannucci EL, Rosner BA, et al (1999) A prospective study of folate intake and the risk of breast cancer. JAMA 281: 1632–37.
- Cho E, Spiegelman D, Hunter DJ, Chen WY, Zhang SM, et al (2003) Premenopausal Intakes of Vitamins A, C, and E, Folate, and Carotenoids, and Risk of Breast Cancer. Cancer Epidemiol Biomarkers Prev 12: 713–720.
- Rohan TE, Jain MG, Howe GR, Miller AB (2000) Dietary Folate Consumption and Breast Cancer Risk. J Natl Cancer Inst 92: 266–269.

appeared to associate with a lower risk of breast cancer; in contrast, increased breast cancer risk was associated with a daily folate intake >400 μ g/d. Future studies should focus on specific populations in order to analyze primary breast cancer prevention.

Supporting Information

Table S1 Quality scores of prospective cohort studiesusing Newcastle-Ottawa Scale.

(DOC)

Table S2 Daily intakes of folate and risk of breast cancer data in included studies.

Checklist S1 PRISMA Checklist.

(DOC)

Author Contributions

Conceived and designed the experiments: Y-HZ. Performed the experiments: Y-HZ H-FG W-WS A-JH Y-FZ. Analyzed the data: Y-HZ LZ. Contributed reagents/materials/analysis tools: Y-HZ. Wrote the paper: Y-HZ.

- Sellers TA, Kushi LH, Cerhan JR, Vierkant RA, Gapstur SM, et al (2001) Dietary Folate Intake, Alcohol, and Risk of Breast Cancer in a Prospective Study of Postmenopausal Women. EPIDEMIOLOGY 12: 420–428.
- Sellers TA, Grabrick DM, Vierkant RA, Harnack L, Olson JE, et al (2004) Does folate intake decrease risk of postmenopausal breast cancer among women with a family history? Cancer Causes and Control 15: 113–120.
- Feigelson HS, Jonas CR, Robertson AS, McCullough ML, Thun MJ, et al (2003) Alcohol, Folate, Methionine, and Risk of Incident Breast Cancer in the American Cancer Society Cancer Prevention Study II Nutrition Cohort. Cancer Epidemiol Biomarkers Prev 12: 161–164.
- Stevens VL, McCullough ML, Sun J, Gapstur SM (2010) Folate and other onecarbon metabolism-related nutrients and risk of postmenopausal breast cancer in the Cancer Prevention Study II Nutrition Cohort. Am J Clin Nutr 91: 1708– 15.
- Baglietto L, English DR, Gertig DM, Hopper JL, Giles GG (2005) Does dietary folate intake modify effect of alcohol consumption on breast cancer risk? Prospective cohort study. BMJ 331: 807.
- Bassett JK, Baglietto L, Hodge AM, Severi G, Hopper JL, et al (2013) Dietary intake of B vitamins and methionine and breast cancer risk. Cancer Causes Control 24: 1555–63.
- Stolzenberg-Solomon RZ, Chang SC, Leitzmann MF, Johnson KA, Johnson C, et al (2006) Folate intake, alcohol use, and postmenopausal breast cancer risk in the Prostate, Lung, Colorectal, and Ovarian Cancer Screening Trial. Am J Clin Nutr 83: 895–904.
- Lajous M, Romieu I, Sabia S, Boutron-Ruault MC, Clavel-Chapelon F (2006) Folate, vitamin B12 and postmenopausal breast cancer in a prospective study of French women. Cancer Causes Control 17: 1209–1213.
- Tjønneland A, Christensen J, Olsen A, Stripp C, Nissen SB, et al (2006) Folate intake, alcohol and risk of breast cancer among postmenopausal women in Denmark. Eur J Clin Nutr 60: 280–286.
- Roswall N, Olsen A, Christensen J, Dragsted LO, Overvad K, et al (2010) Micronutrient intake and breast cancer characteristics among postmenopausal women. Eur J Cancer Prev 19: 360–365.
- Ericson U, Sonestedt E, Gullberg B, Olsson H, Wirfält E (2007) High folate intake is associated with lower breast cancer incidence in postmenopausal women in the Malmö Diet and Cancer cohort. Am J Clin Nutr 86: 434–43.
- Larsson SC, Bergkvist L, Wolk A (2008) Folate Intake and Risk of Breast Cancer by Estrogen and Progesterone Receptor Status in a Swedish Cohort. Cancer Epidemiol Biomarkers Prev 17: 3444–3449.
- Lin J, Lee IM, Cook NR, Selhub J, Manson JE, et al (2008) Plasma folate, vitamin B-6, vitamin B-12, and risk of breast cancer in women. Am J Clin Nutr 87: 734–43.
- Maruti SS, Ulrich CM, White E (2009) Folate and one-carbon metabolism nutrients from supplements and diet in relation to breast cancer risk. Am J Clin Nutr 89: 624–33.
- Duffy CM, Assaf A, Cyr M, Burkholder G, Coccio E, et al (2009) Alcohol and folate intake and breast cancer risk in the WHI Observational Study. Breast Cancer Res Treat 116: 551–562.
- Shrubsole MJ, Shu XO, Li HL, Cai H, Yang G, et al (2011) Dietary B Vitamin and Methionine Intakes and Breast Cancer Risk Among Chinese Women. Am J Epidemiol 173: 1171–1182.

- B-Vitamin Treatment Trialists' Collaboration (2013) Effects of folic acid supplementation on overall and site-specific cancer incidence during the randomised trials: meta-analyses of data on 50,000 individuals. Lancet 381: 1029–36.
- Ebbing M, Bønaa KH, Nygard O, Arnesen E, Ueland PM, et al (2009) Cancer incidence and mortality after treatment with folic acid and vitamin B12. JAMA 302: 2119–2126.
- Mason JB, Dickstein A, Jacques PF, Haggarty P, Sclhub J, et al (2007) A temporal association between folic acid fortification and an increase in colorectal cancer rates may be illuminating important biological principles: a hypothesis. Cancer Epidemiol Biomarkers Prev 16: 1325–1329.
- Zhang SM, Cook NR, Christine MA, Gaziano JM, Buring JE, et al (2008) Effect of combined folic acid, vitamin B6, and vitamin B12 on cancer risk in women: a randomized trial. JAMA 300: 2012–2021.