Living with Lions: The Economics of Coexistence in the Gir Forests, India

Kausik Banerjee^{¤a}, Yadvendradev V. Jhala^{*^{¤a}}, Kartikeya S. Chauhan^{¤b}, Chittranjan V. Dave^{¤c}

Wildlife Institute of India, Chandrabani, Dehra Dun, Uttarakhand, India

Abstract

Rarely human communities coexist in harmony with large predators. Most often communities suffer due to predation on their stock while large carnivores suffer losses and at times extirpation due to retaliation. We examine the mechanisms permitting the coexistence of Asiatic lions (Panthera leo persica) and pastoral communities (Maldharis) in the Gir forests, India. We monitored six Maldhari settlements between 2005 and 2007 to quantify seasonal livestock holding, density and losses due to predation and other causes. Lion density, estimated by mark recapture, was 15±0.1 SE/100 km². Livestock density, estimated by total counts, ranged between 25/km²–31/km² with buffaloes being most abundant. Average livestock holding of Maldhari families was 33±3 SE. Lions predated mostly on unproductive cattle (30%). Scat analysis (n = 165), predation events (n = 180) and seven continuous monitoring sessions of 1,798 hours on four radio-collared lions estimated livestock to contribute between 25 to 42% of lions' biomass consumptions, of which only 16% was predated; rest scavenged. With free grazing rights within Gir forests, Maldharis offset 58±0.2 SE% of annual livestock rearing cost in comparison to non-forest dwelling pastoralists. With government compensation scheme for livestock predation, this profit margin augmented to 76±0.05 SE%. Lion density was higher in areas with Maldhari livestock in comparison to areas without livestock. Thus, the current lifestyles and livestock holdings of Maldharis seem to be beneficial to both lions and local pastoralists. We conclude that a combination of strict protection regime for lions, Maldharis' traditional reverence towards lions and the livelihood economics permit the delicate balance of lion-Maldhari coexistence. Indefinite increase in human and livestock population within Gir might upset this equilibrium undermining the conservation objectives. We see no end to compensation programs worldwide as they constitute a crucial element needed for human-carnivore coexistence.

Citation: Banerjee K, Jhala YV, Chauhan KS, Dave CV (2013) Living with Lions: The Economics of Coexistence in the Gir Forests, India. PLoS ONE 8(1): e49457. doi:10.1371/journal.pone.0049457

Editor: Matt Hayward, Australian Wildlife Conservancy, Australia

Received August 2, 2012; Accepted October 9, 2012; Published January 16, 2013

Copyright: © 2013 Banerjee et al. This is an open-access article distributed under the terms of the Creative Commons Attribution License, which permits unrestricted use, distribution, and reproduction in any medium, provided the original author and source are credited.

Funding: The research was funded by the Wildlife Institute of India. The funders had no role in study design, data collection and analysis, decision to publish, or preparation of the manuscript.

Competing Interests: The authors have declared that no competing interests exist.

* E-mail: jhalay@wii.gov.in

¤a Current address: Department of Animal Ecology and Conservation Biology, Wildlife Institute of India, Chandrabani, Dehra Dun, Uttarakhand, India

¤b Current address: C 13/21, Mahakal Vanijya Kendra, Near Shubham Manglik Bhawan, Ujjain, Madhya Pradesh, India

xc Current address: Tiger and Wildlife Program, Worldwide Fund for Nature (WWF)-India, Kanha National Park and Tiger Reserve, Mandla, Madhya Pradesh, India

Introduction

Rarely do forest-dwelling pastoral communities coexist in harmony with large predators. Either the communities suffer substantial economic loss due to predation on their stock and/or large carnivores suffer heavy losses and even extirpation due to retaliation [1,2]. Understanding people-carnivore relationship, therefore, becomes crucial especially for the conservation of large carnivores [3,4]. Although large carnivores sometimes kill humans [5,6], the major form of conflict arises due to their habit of predating livestock and the resulting threat on economic security of the pastorals [4]. Human communities react differently to this conflict depending on their religious beliefs, customs, cultures, actual and perceived magnitudes of economic losses and the legal status of carnivores [7]. Reactions range from total extermination of large carnivores [8], occasional removal of problem animals [9,10] to tolerance and coexistence [11].

In a country like India which is home to approximately 1.2 billion people [12], the majority (70%) being rural; forest resources have been part of traditional livelihoods for generations [13]. India's pre-independence (1947) colonial exploitative forest

policies and subsequently post-independence exclusionary forest management often gave rise to polarized conservation debates about the rights of forest-dwelling communities [14,15]. Politics of ecology becomes more contentious with the pro-people groups often arguing about the merit of conservation governances that alienates traditional forest-dwellers' access to forests and their resources, while the livelihood economics of forest dwellers are marginalized due to wildlife damage and poor access to markets [16]. The contrary view by preservationists is that consumptive use by an increasing population of forest dwelling communities is unsustainable and detrimental to biodiversity conservation [17,18].

Two-thirds of India's wildlife reserves are grazed by livestock [19] where they are often predated upon by large carnivores [20]. Traditional cultural, ethical and religious reverence towards life forms combined with recent legal protection is important in contributing to the continued survival of large carnivores in India [21,22,23,24]. Due to the changing values of a global economic world it is likely that even in rural areas these values will ultimately determine the fate of large carnivores [25]. To date pastoralist communities have shown tolerance to the presence of lions in the

Gir forests. Our objective was to assess whether this tolerance was supported by economics.

At the onset of the nineteenth century, Asiatic lions (*Panthera leo persica*) became restricted to the Gir forests of western India and their numbers declined to around 50 individuals due to hunting and habitat loss [26,27]. Owing to the timely and stringent protection by the Rulers of Junagadh and subsequently during the post-independence by the State-run forest department; Gir lions have increased to about 400 and dispersed into a large tract of agro-pastoral landscape adjoining the Gir forests [28,29].

The Gir Forests have been inhabited by semi-nomadic pastoral communities called *Maldharis* for the past one and a half century [30]. Their religion is Hinduism and they have strong ethics and sentiments towards nature and natural resources [11]. They are primarily vegetarian and keep livestock for sale of dairy products. Due to their long history of living with lions that often predate on their livestock, it would be important to understand the underlying mechanisms that permit coexistence. In this article we quantify predation losses of livestock, estimate lion densities and diet and evaluate the economics of rearing livestock in lion habitats. We examined the notion that the tolerance of the *Maldharis* towards lions [11,31] is not solely due to their beliefs and cultural sentiments but also because it is economically more profitable to live with lions.

Methods

Ethics Statement

All permissions to carry out the field research were obtained from the Office of the Chief Wildlife Warden, Gujarat State and Ministry of Environment and Forests, Government of India under the provisions of the Wildlife (Protection) Act, 1972, Government of India. Livestock counts were conducted with permission from their owners without any coersion.

Study Area

Gir Protected Area (PA) [1,883 km², 20°57' to 21°20' N latitude and 70°27' to 71°13' E longitude] is a dry deciduous forest [32] situated in Gujarat province, western India (Fig. 1) and is made up of a Sanctuary (with human settlements and regulated grazing and other rights; [24]) covering 1,153 km², a 259 km² National Park (devoid of humans) and 471 km² of additional reserve, protected and unclassified forests. Gir PA has a semi-arid climate with an average minimum and maximum temperature ranging from 5° to 38°C and an average rainfall of 980 mm [31]. Rugged hilly terrains form the catchments of seven perennial rivers. Dominant vegetation included *Tectona grandis*, *Anogeissus* spp, *Acacia* spp and *Ziziphus* spp.

Gir has a diverse assemblage of wild fauna. Apart from the last free-ranging population of the Asiatic lion, some of the other carnivores are leopard (*Panthera pardus*), striped hyena (*Hyaena hyaena*), jackal (*Canis aureus*) and ratel (*Mellivora capensis*). Major wild prey species of lions were chital (*Axis axis*), sambar (*Rusa unicolor*), nilgai (*Boselaphus tragocamelus*) and wild pig (*Sus scrofa*) [31].

Gir Protected Area has 50 Maldhari settlements (nesses). A ness consists of a cluster of thatch and mud hutments of 3–20 Maldhari families. [11,31,33]. Each Maldhari family rears about 20–100 regionally famous indigenous breed of livestock, primarily Jafrabadi breed of buffalo (Bubalus bubalis) and Gir breed of cattle (Bos indicus). Often one or two camels (Camelus dromidarius) are kept for carrying fuel wood and fodder. The sale of dairy products has always been the mainstay of Maldharis' traditional economy [33]. Our study area covered the livestock grazing areas of a cluster of six nesses namely Asundrali, Dodhi, Gudjinjya, Khajuri, Leriya and Mindha (Fig. 1) which represent a typical scenario across Gir PA.

Lion Density Estimation

We estimated lion population using closed-population markrecapture [34]. We used cues, including tracks, roars and alert behavior of prey to locate lions. The entire study area of eastern Gir PA was systematically searched by vehicle and on foot within a period of 3-4 days which represented a single occasion. A total effort of 53 days representing 17 occasions was expended. We approached lions within 10-30 meters to determine their whisker spot patterns with binoculars, and by a 15 to 60 X spotting scope. We individually identified lions (>1.5 year) from their unique whisker spot patterns and other permanent unique marks [35]. Close-up color photographs using an 80-400 mm zoom lens were taken of both sides of the face and a full-face view to supplement field drawings [36,37]. Capture histories of individual lions were used to make an X matrix [34], formally tested for population closure [38] and analyzed using program CAPTURE [39] to deduce population size. The effectively sampled area was estimated by creating a polygon joining the outermost lion locations buffered by a width estimated by half of the mean maximum distance moved (1/2 MMDM) by recaptured lions [40,41].

Livestock Population and Density

A total head count of livestock in each ness was carried out. Livestock were counted during evening hours when all livestock were corralled for the night. We recorded data on number and demographic structure of the livestock belonging to each family in a ness. We classified livestock as calf, juvenile, sub-adult and adult of both sexes. Adult female livestock were further classified into a) milk yielding, b) temporary dry but breeding age and c) nonproductive. Seasonal livestock grazing circuits were estimated and mapped by accompanying three livestock herds from each ness in each season from early morning, when they leave to forage in the forest, till they return to the *ness* and were corralled for the night. Data was recorded on distance moved and linear displacement of livestock herds from the *ness* sites from 50 grazing circuits in the form of GPS (Garmin International, Kansas, USA) track logs [42]. Age-gender-productivity class composition of grazing herds as well as their spatial arrangement in a herd was also recorded at every 500 meter interval. Each ness site was buffered with its average seasonal foraging radius to compute the foraging area in a GIS map using program Arc GIS (ESRI, Redlands, CA). We calculated seasonal livestock density as the total number of livestock divided by the total foraging area [42].

Lion Food Habits

Lions' diet was determined by analysis of 165 lion scats [43,44] and by monitoring of four radio-collared lions continuously for 5– 12 day sessions (detailed below) within the study area. Lion scats were distinguished from those of other predators, particularly leopard scats, based on associated signs, tracks and size [45]. We did not include ambiguous scats in the analysis. Prey remains such as hair, bones, hooves, quills and teeth of the prey consumed were identified to species using reference samples [46,47]. Data were analyzed as frequency of occurrence and percent occurrence. We assessed adequacy of sample size by plotting the cumulative proportional frequency of occurrence against number of analyzed scat samples of each prey item [48]. We used 1,000 bootstrap iterations [49] using SIMSTAT [50] to generate 95% confidence intervals on frequency of occurrence of different prey items in the lions' diet.

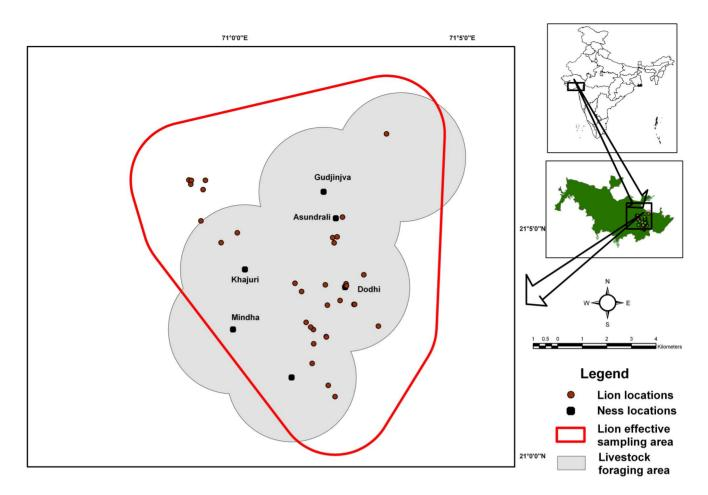


Figure 1. Study site within the Gir forests showing locations of different study *Ness*es buffered by average livestock foraging area, lion capture points and effective lion trapping area. The maps inset show the location of the Gir PA in India and the study site within the eastern part of the Gir forests. doi:10.1371/journal.pone.0049457.g001

Due to a differential surface area to volume ratio of small versus large prey, the frequency of occurrence data was corrected to arrive at biomass consumption per collectible scat [51,52]. We used Ackerman's equation [developed for cougar (Felis concolor)] to convert frequency of occurrence into biomass assuming lions to have a similar digestive physiology as cougars. The equation was y = 1.980 + 0.035 x, where y is the biomass of prey consumed (kg) to produce a single field collectable scat and x is the average body weight of the prey species (kg). The body weights of the potential prey species were taken from literature [53,54]. Prey densities [42] were used as availability. We compared counts of each prey item in the scats with the estimated prey availability using 1,000 bootstrap iterations in program SCATMAN [55,56] to assess selectivity [57] in utilization. Observed and expected proportions of prey species in the scats were then compared using a G test [58] with two tailed $\alpha = 0.05$ level. If there was a pattern of overall selective prey utilization, lions' use of each prey species as calculated by the program SCATMAN was further inspected. Food preference of lions in the study area was also computed by Jacob's Index [59] due to its lower bias, smaller confidence intervals with low heterogeneity and freedom from non-linearity compared with other electivity indices [60].

Although frequency of occurrence in scats is a reliable technique for understanding the range of diet items, the method usually cannot distinguish between prey that are killed or scavenged [61,62]. Consequently occurrence of livestock in the lions' diet is unreliable to assess lion-Maldhari conflict. Therefore, we additionally followed four radio-collared lions on foot and/or four-wheel drive for seven sessions ranging from continuous 192 hours to 360 hours per session to understand the starve-feed cycle of lion foraging behaviour and distinguish between predation and scavenging events [63,64]. A total of 1,798 hours of monitoring data was recorded during the study period. During this duration, lions were kept in view or within 100 meter from the observers day and night. Lions in Gir are regularly exposed to humans on foot; we further habituated each radio-collared lion for 1-3 days by following it on foot prior to data collection. Radio-collared lions were tolerant to our presence within 20 m without any obvious alteration in their behavior. During dark nights, a flashlight was used at intervals of 30-60 minutes to ascertain lion location apart from the radio signals. All predation and the scavenging events by the lions were recorded during continuous monitoring. Feeding interval was defined as the time lapse between two subsequent feeding events.

On average 75% of the biomass of each carcass/kill greater than 40 kg was observed to be utilized by the predators [65]. We estimated livestocks' contribution to lions' diet from lion numbers in the study area obtained from lion density multiplied by daily intake requirement (7.3 kg/day/lion, [45]), scat analysis and continuous monitoring of radio-collared lions in the study area.

Livestock Depredation Pattern

At each study *ness* a local *Maldhari* was employed to provide information to the authors in the event of a livestock death. KB and/or KSC visited the *ness* site of the mortality event within 24 hrs and recorded data on the time of day of each attack, the number, species and age-sex-productivity class of livestock killed, approximate weight of the predated individual, name of the owner and the identity of the predator. Livestock that died due to natural causes were generally dumped at specific sites outside the *ness*. We recorded scavenging events by large carnivores which were identified based on direct sightings, vocalization and signs. Information from the owners of dead/predated livestock was obtained on the market price of the livestock and if they had claimed compensation from the Government under the current livestock depredation scheme. The compensation claims were cross validated from the Forest Department's records.

The monetary value of livestock was assigned in accordance with average prevalent market rate (Table S1). We compared this with the present compensation scheme provided by the Gujarat State Forest Department (Table S1) and the proportion of predation events claimed for compensation from the Government to estimate the offset of the capital loss incurred by the *Maldharis* due to livestock predation.

Lion Carrying Capacity

In order to understand the relative significance of wild ungulates and Maldhari livestock in maintaining lion density in the study area, we used a regression model [66] that related prey biomass and lion density to estimate the ecological carrying capacity of the eastern Gir for lions. There are several approaches to indirectly predict carnivore density at a site; but studies have shown that it can be obtained more reliably by regressing against prey biomass [67]. The carnivore density derived from this relationship only works as long as no other mechanisms besides prey availability limit a carnivore population. We used prey biomass for predicting lion carrying capacity in our study area as other major top-down limiting factors like trophy hunting and incidence of epizootics [68,69] were not prevalent in Gir [70]. The model [66] based on lions' preferred prey species was used. The equation was $y = -2.158 + 0.377 \times (r^2 = 0.71, n = 23)$ where y is the log₁₀ of lion density and x is the \log_{10} of preferred prey biomass [66]. We deduced prey biomass of different species by multiplying their densities [42,71] with their respective unit weights. Since all the livestock units were not available for lion predation, we therefore assessed the lion carrying capacity for three different scenarios; i) no livestock biomass (depicting a situation where there were no Maldhari livestock inside the Gir forest), ii) 100% livestock biomass available and iii) 24% (based on our data of feeding events and predation we considered all carcasses of dead livestock and a proportion of dry females, sub-adults and calves that foraged within the forest to be available to lions; this proportion was about 24% of the total livestock population). This enabled us to examine the relative importance of different levels of livestock biomass in sustaining lion population in our study site.

Cost of Lion Predation on *Maldharis*' Livestock Husbandry

We compared the livestock rearing costs by a *Maldhari* herder living within Gir with a livestock herder living outside the forest. *Maldhari* livestock within Gir obtain most of their forage requirements from the forest free of cost, while a major proportion of the fodder for livestock outside the PA needed to be purchased. Occasional predation by lions is the cost of rearing livestock in the Gir forests. We developed a deterministic economic model (Table S2) where we hypothesized that all other costs and profits being equal between the forest dwelling *Maldharis* and pastoralists living outside, it would be economically profitable for the *Maldharis* to stay in the forest with lions, if cost of obtaining livestock forage was greater than the economic loss due to lion predation.

The cost of lion predation was estimated in two parts:

- a) Capital loss- the market price of the predated livestock and
- b) Lost opportunity cost [72] i.e. the opportunity to earn from the predated livestock in the years to come had it not been killed (Table S2).

Hypothetically this component of cost (b) would occur if there was a deficit between market rates and government compensation paid for different livestock classes predated by lions. We calculated the lost opportunity cost as the amount of income that a *Maldhari* would have made from the predated livestock based on its life expectancy and productivity (Table S2). We modeled two scenarios of *Maldhari*-lion economics; i) with the current state-run predation compensation scheme and ii) without any such compensation scheme to understand the efficacy of the predation compensation scheme in permitting lion-*Maldhari* coexistence inside the Gir forests and its implications for the larger lion-occupied agro-pastoral landscape as well.

Results

Lion Density

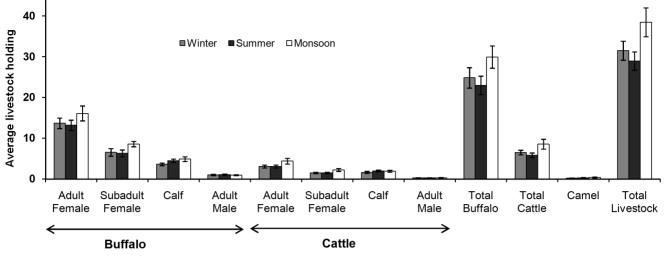
We obtained 36 sightings of 20 individual lions (3 adult males, 10 adult females and 7 sub-adults). Plot of cumulative number of unique lions against lion sightings reached an asymptote suggesting adequacy of sampling. The model selection procedure of program CAPTURE selected the model incorporating time variation and individual heterogeneity (M_{th}, scored at 1). Program CloseTest supported population closure (χ^2_{12} = 30.2, P = 0.19). Capture probability of lions was 0.24 and the population estimate under M_{th} was 20±1 SE lions.

Using the $\frac{1}{2}$ MMDM approach, we estimated a buffer width of 2.4±0.2 SE km and an effectively sampled area of 131±17 SE km². Lion density was estimated at 15.2±0.1 SE lions/100 km².

Livestock Density, Demography and Holding

The average foraging radius of livestock herds of six *ness* sites was 1.9 ± 0.1 SE km. Some foraging areas of two or more *nesses* overlapped i.e. these areas were used by livestock from more than one *nesses*. Therefore, a common buffer of 1.9 km was created on the cluster of *ness* locations to compute livestock density. Livestock foraging area was maximum (95.2 km²) in pre-monsoon followed by 76.3 km² during summer and minimum foraging area during winter (65.9 km²). All *ness* sites showed seasonal fluctuation in livestock population. Maximum livestock number was observed during monsoon while during winter and summer livestock numbers decreased due to emigration of the herders outside the Gir PA. The livestock density was $31.4/\text{km}^2$ in winter, $30.1/\text{km}^2$ in monsoon and $24.7/\text{km}^2$ during summer.

The total livestock holding of the study *nesses* was $2,140\pm296$ SE. Buffaloes were dominant contributing at 78.1%, while cattle (21.1%) and camels (0.8%) constituted the remainder livestock numbers. Overall population structure of buffaloes and cattle was largely composed of adult and sub-adult females (Fig. 2). Few adult males were kept for breeding purpose. The average livestock



Livestock categories

Figure 2. Average seasonal livestock holding of *Maldhari* family within the Gir forests. (Error bars are standard errors). doi:10.1371/journal.pone.0049457.g002

holding of a *Maldhari* family varied from 29 ± 3 SE in summer to 31 ± 3 SE in winter and 39 ± 4 SE in the monsoon.

Average grazing herd size was 22 ± 2 SE and was always of mixed composition of cattle and buffaloes. High priced, milk yielding livestock were rarely taken out of the corrals to graze. These were stall fed by forage collected from the forest and by concentrates purchased from the market. Average number of herdsmen accompanying herds was 2 ± 0.04 SE. Spatial lay out of the herds were with cattle (low monetary value) leading, buffaloes (high monetary value) in the middle and juvenile/sub-adult animals (low monetary value) trailing. The herdsmen were usually mobile sometimes leading and at times pushing the herd from the rear.

Lion Food Habits

Frequency of occurrence of all prey items in scats reached an asymptote after sampling over 130 scats; so our sample size of 165 scats was deemed sufficient. Most (97.6%) lion scat contained a single prey type, while 2.4% of the scats had two prey items. Wild ungulates comprising chital, sambar, nilgai and wild pig together accounted for 76.4% of all prey occurrences, while domestic livestock (buffalo 13.7% and cattle 7.8%) contributed the rest (Table 1). Percentage biomass contribution of different prey species to the lions' diet was most for livestock (33.7%) followed by chital (28.9%) and sambar (28.3%). There was evidence of selective utilization of prey by lions (G = 76.9, P<0.001, $d_{ef} = 5$). Chital ($\chi^2 = 12.3$, P<0.001), sambar ($\chi^2 = 103.4$, P<0.001), nilgai $(\chi^2 = 2.4, P < 0.05)$ and wild pig $(\chi^2 = 34.1, P < 0.001)$ were found to be utilized more than their availability while buffaloes $(\chi^2 = 60.3, P < 0.001)$ were used less than their availability. Cattle $(\chi^2 = 0.9, P = 0.33)$ were utilized in proportion to their availability. The order of prey preference by lions as estimated by Jacob's Index was sambar, wild pig, nilgai, chital and cattle (Fig. 3).

Livestock Depredation Pattern

We recorded a total 308 livestock mortalities from the six *nesses* between April 2005 and August 2007, of which 58.4% was due to lion predation, 3.2% was due to predation by leopards and 38.4% was due to other natural causes. Lion predation was mostly on

cattle (69.4%) followed by buffaloes (29.4%) and camels (1.2%). Non-productive cattle dominated lion kills (Fig. 4). Average age of livestock predated by lions was estimated at 4 ± 0.2 SE years. Of the 118 events of natural death of livestock, 46.6% were scavenged by lions, mostly adult female buffalo carcasses (27.2%) reflecting a higher availability of this livestock category in the study area.

The 180 lion kills recorded involved 151 successful hunt events [average killed/hunt 1.2 ± 0.5 SE]. The number of livestock killed per successful hunt was weakly correlated with the number of lions reported by the herders (Spearman rank correlation $r_s = 0.15$, P = 0.03). Of the successful lion attack events on livestock, only 13% occurred within the ness when lions jumped into the fenced ness and killed livestock while 87% occurred in forests when livestock were out grazing. We did not record any leopard attack on grazing herds. In 68 events of lion attacks on grazing herds the herders could affirm the gender of the lions making the kills. Female lions with dependent cubs were responsible for 54.4% of the attacks; single male or male coalitions were responsible for 19.1% of the attacks and mixed groups of lions made 26.4% of the kills. Lionesses in the study area were found to raid livestock in proportion to the prevailing adult sex ratio in the population $(\chi^2_1 = 0.19, P = 0.66)$. Thus all lions were equally likely to predate livestock.

Most (49%) of the lion predation events on livestock were recorded during early morning (7 AM –11 AM), followed by 39% in late afternoon (3 PM –7 PM) [$\chi^2_2 = 29.5$, P<0.0001]. But during monsoon, most predation events (44%) occurred during late afternoon or evening ($\chi^2_2 = 14.2$, P<0.001) due to cooler ambient temperature, poor visibility owing to bad light, rain and thick vegetation undergrowth. Livestock losses to lions were different between seasons ($\chi^2_2 = 6.5$, P = 0.04), with 45% occurring in summer, followed by 30% in monsoon and 25% in winter.

A crude estimate of total intake requirement of the lion population in the study area was about 124,733 kg for the study period of 28 months. Livestock were found to be contributing about 31,582 kg (25.3%) of biomass to the lion's diet. Inter-feeding interval of lions estimated by the continuous monitoring was 3.5 ± 0.7 SE days with an average associated lion group size during feeding being 4 ± 1 SE. Telemetry data showed that livestock

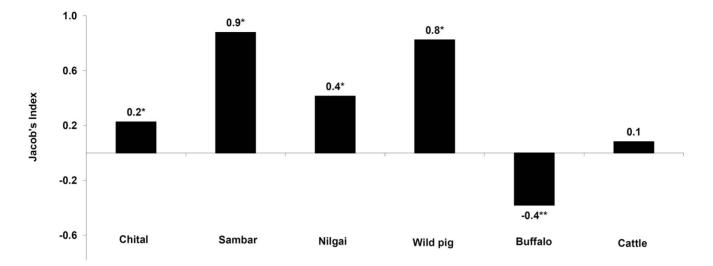


Figure 3. Food preference of lions in the Gir forests, India based on Jacob's index [59]. Program SCATMAN [55] suggests that at 10% CV * Chital (P < 0.001), sambar (P < 0.001), nilgai (P < 0.05) and wild pig (P < 0.001) were found to be positively selected while **buffaloes (P < 0.001) were underused in proportion to their availabilities. Cattle (P = 0.33) were utilized in proportion to their availabilities. doi:10.1371/journal.pone.0049457.g003

composed 42% of lions' feeding events (16% from predation and 26% was from scavenging on livestock carcasses). Wild ungulates were found to compose the remainder 58% of lions' feeding events (47% predated and 11% appropriated from leopard kills or other lion kills).

Lion Carrying Capacity

Under the assumption of 100% availability of livestock biomass to lion predation, the lion carrying capacity was estimated to be 22 (95% CI 20–25) lions/100 km² while with no availability of livestock, the lion carrying capacity was 12 (95% CI 9–15) lions/100 km². Lion carrying capacity with 24% of livestock population available for lions was 16 (95% CI 13–18) lions/100 km² (Table S3).

Economics of Lion Predation

Annual fodder cost for maintaining 100 livestock was estimated to be \gtrless 1,460,000 [1US\$ ~ \gtrless 50]. For forest-dwelling *Maldhari* this resource is available free of cost. Average cost of livestock units predated by lion was \gtrless 4,018±278 SE. *Maldhari*s incurred an annual capital loss of \gtrless 33,751±2,335 SE/100 livestock by lion predation. Sixty four percent of this cost was offset by the government compensation (i.e. capital loss with Government compensation was ₹12,150±840 SE/100 livestock). The annual lost opportunity costs incurred by Maldharis was ₹136,156±3,430 SE/100 livestock with Government compensation. The same cost without Government compensation was ₹378,212±9,529 SE/100 livestock. By living in the Gir forests, 58±0.2 SE% of livestock rearing cost of Maldharis was accounted for by free forest resources in comparison to a non-forest dwelling pastoralist. With government predation compensation scheme this profit margin was further augmented to 76±0.05 SE% (Table 2). Cost saving (additional profit) by Maldharis living in Gir was therefore, ₹1,104,373/100 livestock/year (or 214 man-day wages/Maldhari family/month) and ₹840,717/100 livestock/year (or 163 man-day wages/Maldhari family/month) with and without a lion predation compensation scheme respectively in comparison with non-forest dwelling pastoralists (Table S2).

Discussion

We found that presently *Maldhari* and lions coexist in a win-win state where lions get a considerable part of their food from *Maldhari* livestock and *Maldharis* profit substantially by free access

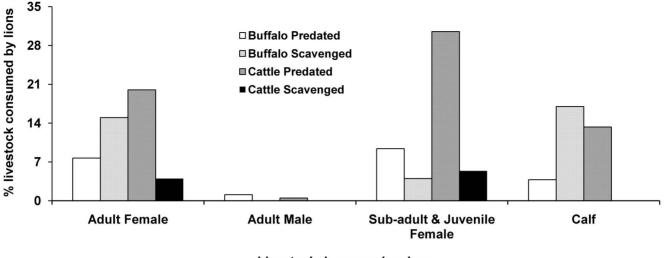
Table 1. Prey species composition in Asiatic lion *Panthera leo persica* scats (n = 165) and their relative biomass contribution to lion diet in eastern part of the Gir forests, India.

Prey Items	Body Weight (kg), (x)	Total Number of Scats	Observed Frequency of Occurrence [F] (95% CI)*	Relative Occurrence	Collectable scats/kill (y)	% Biomass Consumed (95% CI)
				(as %)		
Chital	42	72.5	44 (37–51.8)	45	3.5	28.9 (24.3–34.1)
Sambar	119	40	24.4 (17.9–30.6)	24.9	6.2	28.3 (20.9–35.7)
Nilgai	136	7.5	4.6 (1.8–8.5)	4.7	8.3	7.2 (2.8–13.4)
Wild pig	28	5.5	3.4 (1.6–6.8)	3.4	2.9	1.9 (0.8–3.8)
Buffalo	204	22.5	13.7 (8.6–19.1)	13.9	9.1	23.6 (14.8–33)
Cattle	136	13	7.8 (3.7–11.7)	8.1	6.7	10.1 (4.7–14.9)

x and y are related through the equation $y = 1.98+0.035 \times [52]$.

*95% Cls obtained by 1,000 bootstrapped replicates.

doi:10.1371/journal.pone.0049457.t001



Livestock demography class

Figure 4. Livestock utilization by lions in the Gir East Sanctuary, India showing percent contribution of different livestock classes in livestock feeding events documented by continuous monitoring on radio-collared lions. doi:10.1371/journal.pone.0049457.q004

to forest resources. Average annual financial loss/Maldhari household due to livestock predation by lions after offsetting by the compensation was minimal (₹2,038) and was only 5% of the average per capita income for Gujarat province and 7% of the national average during the fiscal year 2005-06 [73]. With free grazing rights and at current rate of compensation, additional profits of a Maldhari family residing inside Gir approximately amount to a person's annual minimal wage (213 man-day wages). Current government compensation scheme, though small in comparison to the value of free resources, was important as it provided a Maldhari family an additional monthly monetary advantage of 51 man-day wages to a no-compensation scenario (Table S2). We did not, however, consider the additional benefits Maldharis enjoy by dwelling inside Gir i.e. from other ecological services and amenities (collection of fuel wood and minor forest products, use of forest topsoil mixed with dung sold as manure, free access to water, job opportunities with the forest department and maintaining their social customs). These, when incorporated into our analysis, further augment the benefits Maldharis make by living inside Gir.

The *Maldhari*-lion coexistence in Gir forests is long debated with one school of thought attributing ecological deterioration of the

Gir to the traditional way of resource usage by Maldharis [74] and therefore advocates their relocation outside the PA. The other school, on the contrary, attributed exclusionary forest policy and insufficient compensation scheme by the Forest Department as causes of economic marginalization of Gir Maldharis [75]. Livestock has always been an important part of lion's diet in Gir ranging between 83 to 25% [45,65,76,77]. We studied livestock depredation pattern by lions with a combination of methods viz., scat analysis, predation pattern and feeding events of the radiocollared lions in order to address inherent limitations of each method and estimated biomass contribution by domestic livestock in lions' diet to range between 25 to 42% within eastern Gir PA. Past long-term research from Africa have shown that prey availability and density govern lion demography like cub survival and dispersal rates [63,78,79]. Our data suggested that the carrying capacity of lions modeled with available biomass of dead livestock and livestock classes vulnerable to lion predation (24%) was almost similar with the current lion density estimated in the study area (15 lions/100 km²). However, when we considered a hypothetical situation where there were no Maldhari settlements in the study area and therefore no availability of livestock biomass for lions, the predicted lion carrying capacity went down (12 lions/

Table 2. Parameter values (95% CI) used for the deterministic model of Maldhari pastoral economics.

Scenarios	Capital loss/100 livestock/year	Lost Opportunity cost/100 livestock/ year	Total revenue loss by lion predation/100 livestock/year	Annual cost saving by living with lions/100 livestock	Percentage benefit as proportion of livestock rearing cost covered by living with lions after accounting for losses due to lion predation
With Government Compensation	12,150 (10,502–13,799)	136,156 (129,432–142,880)	355,626 (353,979–357,275)	1,104,373 (1,102,725–1,106,021)	75.6 (75.5–75.7)
Without Government Compensation	33,751 (29,173–38,329)	378,212 (359,535–396,889)	619,283 (614,705–623,861)	840,717 (836,139–845,295)	57.5 (57.2–57.9)

Final estimates are in Indian Rupees (1 US\$ ~ ₹50). doi:10.1371/journal.pone.0049457.t002 100 km²), albeit not statistically significantly. Moreover, lions in Gir obtained a major part of their diet from scavenging livestock. Being a free resource for lions, this optimized the Gir lions' energy economics by maximizing the net food intake per unit time available for foraging [80]. Abrupt removal of livestock as a food source is likely to have a detrimental effect on lion density and demography in Gir [37,81]. We recommend that if removal of livestock is to be considered, it should be in a phased manner so as to allow natural wild prey population to build up and replace livestock [82]. However, diet of wild ungulates in Gir differed substantially from those of livestock [71,83]; therefore, removal of livestock was unlikely to be fully compensated by increase in wild ungulate biomass. With a lion focused conservation objective of Gir, maintaining livestock at the current or lower stocking densities could also be considered as an alternative management practice. To avoid negative impacts of livestock trampling, livestock numbers should be regulated at the nesses with their locations rotated every 4-5 years [42].

Human attitudes towards large carnivores have been shaped by psychology of fear and personal experience [84], and also depend on their attachment to livestock [85]. Gir Maldharis did not view lions as a threat to their lives [11] and there was no lion attack on humans within our study area during past two decades. Moreover, unproductive cattle (such as males and poor condition calves, aged, and dying cattle) were mostly targeted by lion predation. The average cost of such unproductive cattle was ₹3,425 and at times, it was not profitable to maintain them by stall-feeding. We believe that retaliatory killing of lions is not currently prevalent in Gir due to low economic losses, Maldharis' cultural ethics, combined with strict legal enforcement by the Gir Park Management. But traditional value systems of the Maldharis are rapidly changing under the influence of globalization and free markets [25,86]. Younger generations are less tolerant to even small monitory losses which older generations considered as faitaccompli. We anticipate that such changes in attitudes and values are likely to result in a change of Maldharis' harmonious coexistence with lions. A similar transition has happened with the pastoral Masai community in the eastern Africa within the past two decades [87,88]. With this change in values, comes complacency towards professional lion poachers by local communities. This was probably the case when 8-10 lions were poached for their body parts in the recent past in Gir [82,89] and elsewhere in India in the case of tigers, Panthera tigris [90,91]. Reparative measures such as compensation programs become important herein, mitigating conflicts by offsetting monetary costs to local communities [92]. The success of Asiatic lion conservation is partly attributable to the early policies (1930s) of the erstwhile Junagadh Nawabs [93] and later to the state run Gujarat Forest Department in implementing compensation schemes for livestock predation [82]. In order to reflect the current market value of the livestock, the compensation rate is usually revised at an interval of every 6-8 years [82]. We found that the current compensation scheme substantially minimized lion-Maldhari conflicts by lowering the latter's capital loss by 64% and allowing them to make an additional monthly monetary profit of 51 man-day wages/family in comparison to a non-compensation scenario. We believe that this had a positive role in shaping Maldharis' perceptions about their personal losses and thus acts as an important factor promoting their coexistence with lions. A similar pattern has been observed among the Masai community residing around the Mbirkani Ranch, Kenya where individuals receiving compensation from a local NGO showed a lower propensity to kill lions and were found to bear more positive attitude towards conservation [94,95]. The current compensation scheme in Gir addresses *Maldharis*' capital loss to a significant extent. Increasing this to current market value of the predated livestock by timely revision (every 2 years) would ensure that there is no lost opportunity cost to the local communities. However, recognizing the role of compensation policies in providing instant financial relief, the procedural framework of the current system in Gir could be more streamlined and provisions of onsite payments with active involvement of local non-governmental organizations like that prevailing in Corbett and Dudwa Tiger Reserves, India [96] could also be adopted.

Maldharis and Masai seemed to have mastered husbandry practices over generations to minimize predation losses to lions and permit coexistence. Both communities corral their livestock at night in their 'bomas' and graze the livestock during daytime, avoiding peak lion activity period and having expert herdsmen [97]. In Gir, cattle were the preferred prey of lions as they are easy to kill due to their behavior of flight when attacked while buffaloes have a defense strategy and often attack lions as a cohesive group [98]. Cattle are relatively less priced in comparison to buffaloes and therefore Maldhari grazing herds were always observed to have a few non-productive cattle. Thus, when lions attack, they are more likely to kill these vulnerable cattle. Moreover, Maldhari herdsmen orient their herds with cattle leading, buffaloes in the middle and juvenile animals trailing. We speculate that the current traditional mechanism of warding off lion predation by corralling livestock at night and having a mixed grazing herd composition being always accompanied by expert herdsmen minimized the risks and economic losses to lion predation. In Gir since livestock are reared only for dairy products and are not consumed by Maldharis [11,33] there is a large cohort of old and weak cattle in which natural mortality is high and these carcasses are available to lions for scavenging.

We conclude that the underlying economics of Maldhari livelihood securities, their religious sentiments, ecological benefits enjoyed by pastoralists living in lion habitats and strict legal protection regime for lions in the Gir forests [11,31,70] are all needed as recipe for lion-Maldhari coexistence. Indefinite increase in human and livestock population within the Gir forests would upset this balance by altering the forest composition or even population dynamics of wild prey [99] and would thus be detrimental for the conservation objective of the Protected Area. Presently lions are dispersing out of the Gir PA and have already occupied about 9,000 km² of agro-pastoral landscape [28,29,41]. Our ongoing telemetry study suggests that lions outside the PA depend substantially on livestock, thereby increasing the chances of human-lion conflict in the region [81,100]. In the agro-pastoral landscapes, there are no free economic benefits for the communities. Government compensation scheme therefore becomes extremely crucial for maintaining the goodwill of the communities towards lion conservation.

Due to high human densities and demand for land most human free inviolate protected areas in India and elsewhere are too small to hold viable populations of large carnivores for the long-term [101,102]. Coexistence with humans therefore becomes essential if large carnivores were to be conserved for the long-term. Considering the case of Asiatic lions, only about 10% of the lion population resides in the human-free Gir National Park, 62% of lion population resides in the Gir Sanctuary (with *Maldhari* settlements) while 22% of the adult lion population resides in the human-dominated agro-pastoral landscape of Saurashtra [81,103]. A comparable situation exists with many tiger populations in India as well [104]. Such scenarios are common to several developing countries and activities like paying compensation should be considered as ecosystem maintenance costs that need to be paid to the local communities by Global societies or Governments for the continued survival of large carnivores within landscapes of conflict to promote coexistence. This would foster greater tolerance by local communities towards lion conservation in the Gir landscape and for other large carnivores elsewhere. We see no end to this or similar programs worldwide and believe that they form an integral component of coexistence and an important component of conserving viable populations of large carnivores.

Supporting Information

Table S1 Average monetary values (Indian Rupees, 1 US\$ ~ ₹50) for various age-sex-productivity categories of livestock (buffalo and cattle) used for analysis. The values in parentheses show the compensations amounts paid by the state forest department for the respective livestock classes to offset economic loss due to predation by carnivores in and around the Gir Protected Area (after [71]).

(PDF)

Table S2 Description and estimation of cost parameters used for economic analysis. Final estimates are in Indian Rupees (1 US \approx ₹50). (PDF)

Table S3
Predicted carrying capacity of Asiatic lions in the eastern part of the Gir forests at different availabil

References

- Ogada MO, Woodroffe R, Oguge ON, Frank GL (2003) Limiting depredation by African carnivores: the role of livestock husbandry. Conserv Biol 17: 1521– 1530.
- Inskip C, Zimmerman A (2009) Human-felid conflict: a review of patterns and priorities worldwide. Oryx 43: 18–34.
- Treves A, Karanth KU (2003) Human–carnivore conflict and perspectives on carnivore management worldwide. Conserv Biol 17: 1491–1499.
- Karanth KU, Chellam R (2009) Carnivore conservation at the crossroads. Oryx 43: 1–2.
- Saberwal V, Gibbs JP, Chellam R, Johnsingh AJT (1994) Lion-human conflict in the Gir forest, India. Conserv Biol 8: 501–507.
- Packer C, Ikanda D, Kissui B, Kushnir H (2005) Lion attacks on humans in Tanzania. Nature 436: 927–928.
- Goldman MJ, De Pinho JR, Perry J (2010) Maintaining complex relations with large cats: Maasai and lions in Kenya and Tanzania. Hum Dimens Wildl 15: 332–346.
- Mech DL (1991) Returning the wolf to Yellowstone. In: Keiter RB, Boyce MS, editors. The Greater Yellowstone ecosystem: redefining America's wilderness heritage. Yale University Press, New Haven, Connecticut. 309–322.
- Athreya V, Odden M, Linnell JDC, Karanth KU (2011) Translocation as a tool for mitigating conflict with leopards in human-dominated landscapes of India. Conserv Biol 25: 133–141.
- Karanth KU, Gopal R (2005) An ecology-based policy framework for humantiger coexistence in India. In: Woodroffe R, Thirgood S, Rabinowitz A, editors. People and wildlife: conflict or coexistence? Cambridge University Press, UK. 373–387.
- Raval SR (1991) The Gir National Park and the Maldharis: "Setting Aside". In: West PC, Brechin SR, editors. Resident peoples and national parks-social dilemmas and strategies in international conservation. University of Arizona Press, USA. 68–86.
- Census of India (2011) Provisional population totals. Paper 2, volume 1 of 2011. Rural-urban distribution India seies 1. Office of the Registrar General and Census Commissioner, New Delhi, India. Data product 00-004-2011-Cen-Book (E).
- Rai ND (2007) The ecology of income. Can we have both fruit and forest? In: Sahabuddin G, Rangarajan M, editors. Making conservation work. Permanent Black, New Delhi, India. 147–162.
- Saberwal V, Rangarajan M (editors) (2003) Battles over nature: Science and politics of conservation. Permanent Black, New Delhi, India. 412 p.
- Rangarajan M (1996) Fencing the forest: conservation and ecological change in India's Central Provinces 1860–1914. Oxford University Press, New Delhi, India. 258 p.
- Adams WM, Hutton J (2007) People, parks and poverty: political ecology and biodiversity conservation. Conservation and Society 5: 147–183.
- Datta A, Anand MO, Naniwadekar R (2008) Empty forests: large carnivores and prey abundance in Namdhapa National Park, north-east India. Biol Conserv 141: 1429–1435.

ity of livestock biomass. Lion carrying capacity was predicted using the equation $y = -2.158+0.377 \times (r^2 = 0.71, n = 23)$ where y is the log₁₀ of lion density and x is the log₁₀ of prey biomass [57]. Figures within parentheses are 95% CIs. Densities of wild ungulates (chital, sambar, nilgai and wild pig) were taken from literature [38].

(DOC)

Acknowledgments

We acknowledge the Chief Wildlife Warden, Gujarat State and Gujarat Forest Department especially the Gir Management Unit for granting permissions and facilitation of this study. Park Managers B. Pathak, A. Kumar, S. Sisodiya, V. Rana, Late S. Dosawat and J. Solanki are acknowledged for logistic support. We thank B. Naik for reviewing and commenting on the economic model. We thank our field assistants Bhola, Bhupat, Mannu and Kanti for their sincere efforts. We acknowledge the hospitality and whole-hearted support by the *Maldharis* of Asundarli, Dodhi, Gudjinjva, Khajuri, Leriya and Mindha *ness*es and Tulsi-Shyam temple trust during our field survey.

Author Contributions

Conceived and designed the experiments: YVJ. Performed the experiments: KB KSC CVD YVJ. Analyzed the data: KB YVJ. Wrote the paper: KB YVJ.

- Guha R (2003) The authoritarian biologist and the arrogance of antihumanism: wildlife conservation in the third world. In: Saberwal V, Rangarajan M, editors. Battles over nature: Science and politics of conservation. Permanent Black, New Delhi, India. 139–157.
- Kothari A, Suri S, Singh N (1995) People and Protected Areas: rethinking conservation in India. Ecologist 25: 188–194.
- Sawarkar VB (1986) Animal damage: predation on domestic livestock by large carnivores. Indian Forester 112: 858–866.
- Gadgil M, Thapar R (1990) Human ecology in India: some historical perspectives. Interdiscip Sci Rev 15: 209–223.
- Renugadevi R (2012) Environmental ethics in the Hindu Vedas and Puranas in India. African Journal of History and Culture 4: 1–3.
- Thapar R (1994) Asoka and Buddhism as reflected in the Asokan edicts. In: Seneviratna A, editor. King Asoka and Buddhism: historical and literary studies. Buddhist Publication Society, Kandy, Sri Lanka. 15–36.
- Wildlife Protection Act (1972) Wildlife Protection Act, Act number 53 of 1972, 9th September, 1972, Ministry of Law, Justice and Company, New Delhi, India. Available moef.nic.in/downloads/public-information/Annexure-IV-NBA.pdf. Accessed September 26 2011.
- Manfredo MJ, Teel TL, Bright AD (2003) Why are public values toward wildlife are changing? Human Dimensions of Wildlife 8: 287–306.
- Kinnear NB (1920) The past and present distribution of the lion in south eastern Asia. Journal of the Bombay Natural History Society 27: 34–39.
- Fenton LL (1924) The rifle in India: being the sporting experiences of an Indian officer. W. Thacker and Co., London, UK.
- Singh HS, Gibson LA (2011) A conservation success story in the otherwise dire megafauna extinction crisis: the Asiatic lion (*Panthera leo persica*) of Gir forest. Biol Conserv 144: 1753–1757.
- Banerjee K, Jhala YV (2012) Demographic parameters of endangered Asiatic lions (*Panthera leo persica*) in Gir forests, India. J Mamml 93: DOI: 10.1644/11-MAMM-A-231.1.
- Casimir MJ (2001) Of lions, herders and conservationists: brief notes on the Gir forest National Park in Gujarat (western India). Nomadic Peoples 5: 154–161.
- 31. Singh HS, Kamboj RD (1996) Biodiversity conservation plan for Gir (a management plan for Gir Sanctuary and National Park), Volume I. Sasan Gir Wildlife Division, Gujarat Forest Department, Sasan Gir, Junagadh, India. 242 p.
- Champion HG, Seth SK (1968) A revised survey of the forest types of India. Government of India, New Delhi, India. 404 p.
- Varma K (2009) The Asiatic lion and the *Malaharis* of Gir forest: an assessment of Indian Eco-development. The Journal of Environment and Development 18: 154–176.
- Pollock KH, Nichols JD, Brownie C, Hines JE (1990) Statistical inference for capture-recapture experiments. Wildl Monogr 107: 1–97.
- Pennycuick CJ, Rudnai J (1970) A method of identifying individual lions *Panthera leo* with an analysis of the reliability of identification. J Zool 160: 497– 508.

- Jhala YV, Qureshi Q, Bhuva V, Sharma LN (1999) Population estimation of Asiatic lions. Journal of the Bombay Natural History Society 96: 3–15.
- Jhala YV, Mukherjee S, Shah N, Chauhan KS, Dave C, et al. (2004) Monitoring lions. In: Jhala YV, editor. Monitoring of Gir, Technical Report, Wildlife Institute of India, Dehra Dun, India, RR -04/002. 55–71.
- Stanley TR, Burnham KP (1999) A closure test for time-specific capturerecapture data. Ecological Statistics 6: 197–209.
- Rexstad EA, Burnham KP (1991) User's guide for interactive program CAPTURE. Colorado Cooperative Wildlife Research Unit, Colorado State University, Fort Collins Co. 29 p.
- Karanth KU, Nichols JD (1998) Estimation of tiger densities in India using photographic captures and recaptures. Ecology 79: 2852–2862.
- Banerjee K. Jhala YV, Pathak B (2010) Demographic structure and abundance of Asiatic lions (*Panthera leo persica*) in Girnar Wildlife Sanctuary, Gujarat, India. Oryx 44: 248–251.
- Dave C, Jhala Y (2011) Is competition with livestock detrimental for native wild ungulates? - A case study of chital (*Axis axis*) in Gir forest, India. J. Trop. Ecol. 27: 239–247.
- Korschgen LK (1980) Procedures for food habit analysis. In: Schemnitz SD, editor. Wildlife management techniques manual. The Wildlife Society, Washington DC, USA. 113–128.
- Klare U, Kamler JF, Macdonald DW (2011) A comparison and critique of different scat-analysis methods for determining carnivore diet. Mammal Rev 41: 294–312.
- 45. Joslin P (1973) The Asiatic lion: a study of ecology and behavior. Partial fulfillment of the requirements for the degree of Doctor of Science in the Department of Forestry and Natural Resources, University of Edinburgh, UK. 249 p.
- Mukherjee S, Goyal SP, Chellam R (1994a) Refined techniques for the analysis of Asiatic lion *Panthera leo persica* scats. Acta Theriol 39: 425–430.
- Mukherjee S, Goyal SP, Chellam R (1994b) Standardization of scat analysis techniques for leopard (*Panthera pardus*) in Gir National Park, western India. Mammalia 58: 139–143.
- Jethva B, Jhala YV (2003) Sample size considerations for food habit studies of wolves from scats. Mammalia 68: 589–591.
- Krebs CJ (1989) Ecological Methodology. Harper and Row, New York, USA. 654 p.
- Pélàdeau N (1995) SIMSTAT 3.5. Provails Research, USA. 268 p. Available: www.provalisresearch.com/Documents/simstat.pdf. Accessed 2011 Nov 1.
- Floyd TJ, Mech LD, Jordan PA (1978) Relating wolf scat content to prey consumed. J Wildl Manage 42: 528–532.
- Ackerman BB, Lindzey FG, Hemker TP (1984) Cougar food habits in southern Utah. J Wildl Manage 48: 147–155.
- Schaller GB (1967) The deer and the tiger. University of Chicago Press, Chicago, USA, 370 p.
- Prater SH (1971) The book of Indian animals. The Bombay Natural History Society, Bombay, India. 324 p.
- Hines JE, Link WA (1994) SCATMAN, USGS-Patuxant Wildlife Research Center, Patuxant, Maryland, USA. Available: http://www.mbr-pwrc.usgs. gov/software.html. Accessed 2011 Nov 10.
- Link WA, Karanth KU (1994) Correcting for overdispersion in tests of prey selectivity. Ecology 75: 2456–2459.
- Manly BFJ, McDonald LL, Thomas DL (1992) Resource selection by animals: statistical design and analysis for field studies. Chapman and Hall, London, UK. 177 p.
- Zar JH (2010) Biostatistical analysis. Fifth edition, Prentice Hall, New Jersey. 960 p.
- Jacob J (1974) Quantitative measurement of food selection. Oecologia 14: 413– 417.
- Hayward MW, Kerley GIH (2005) Prey preferences of the lion (Panthera leo). J Zool 267: 309–322.
- Mills MGL (1992) A comparison of methods used to study food habits of large African carnivores. In: McCulloch C, Barret RH, editors. Wildlife 2001: Populations. Elsevier, London, UK. 1112–1123.
- Jethva BD, Jhala YV (2004) Foraging ecology, economics and conservation of Indian wolves in the Bhal region of Gujarat, western India. Biol Conserv 116: 351–357.
- Schaller GB (1972) The Serengeti lion: a study of predator-prey relations. University of Chicago Press, USA. 480 p.
- Beier P, Choate D, Barrett RH (1995) Movement patterns of mountain lions during different behaviors. J Mammal 76: 1056–1070.
- 65. Chellam R (1993) Ecology of the Asiatic lion (*Panthera leo persica*). Partial fulfillment of the requirements for the degree of Doctor of Science in the Department of Biosciences, Saurashtra University, Rajkot, India. 170 p.
- Hayward MW, O'Brien J, Kerley GIH (2007) Carrying capacity of large African predators: predictions and tests. Biol Conserv 139: 219–229.
- Carbone C, Gittleman JL (2002) A common rule for the scaling of carnivore density. Science 295: 2273–2276.
- Kissui BM, Packer C (2004) Top-down population regulation of a top predator: lions in the Ngorongoro Crater. Proc R Soc Lond B Biol Sci 271: 1867–1874.
- Whitman KL, Starfield AM, Quadling H, Packer C (2007) Modeling the effects of trophy selection and environmental disturbance on a simulated population of African lions. Conserv Biol 21: 591–601.

- Pathak B, Pati BP, Kumar R, Kumar A, Raval PP, et al. (2002) Biodiversity conservation plan for Gir (a supplementary management plan, 2002–03 to 2006–07). Wildlife Circle, Junagadh. Gujarat Forest Department, India. 407 p.
- Dave C (2008) Ecology of chital (*Axis axis*) in Gir. Partial fulfillment of the requirements for the degree of Doctor of Science in the Department of Biosciences, Saurashtra University, Rajkot, India. 262 p.
- Buchanan JM (2003) Cost and choice. In: Rowley CK, Schneider F, editors. The encyclopedia of public choice. Kluwer Academic Publishers, London, UK. 454–456.
- Ministry of Finance-Government of India (2009) Public private partnerships in India- state economy. Available: http://www.pppinindia.com/state-economygujarat.asp. Accessed 2010 Nov 15.
- Pati BP (2000) Impact of livelihood practices of *Maldhari* tribe on wildlife habitat of Gir Protected Area. Indian Forester 126: 1120–1127.
- Mukherjee A, Borad CK (2004) Integrated approach towards conservation of Gir National Park: the last refuge of the Asiatic lions, India. Biodivers Conserv 13: 2165–2182.
- Meena V, Jhala YV, Chellam R, Pathak B (2011) Implications of diet composition of Asiatic lions for their conservation. J Zool 284: 60–67.
- 77. Sinha SP (1987) Ecology of wildlife with special reference to the lion (*Panthera leo persica*) in Gir wildlife sanctuary, Saurashtra, Gujarat. Ph.D. Partial fulfillment of the requirements for the degree of Doctor of Science in the Department of Biosciences, Saurashtra University, Rajkot, India. 291 p.
- Van Orsdol KG, Hanby JP, Bygott JD (1985) Ecological correlates of lion social organization. J Zool 206: 97–112.
- Hayward MW, Hayward GJ, Druce D, Kerley GIH (2009) Do fences constrain predator movements on an evolutionary scale? Home range, food intake and movement patterns of large predators reintroduced to Addo Elephant National Park, South Africa. Biodivers Conserv 18: 887–99.
- Stephens DW, Krebs JR (1986) Foraging theory. Princeton, New Jersey: Princeton University Press. 262 p.
- 81. Jhala YV, Chellam R, Pathak B, Meena V, Banerjee K, et al. (2011a) Social organization and dispersal of Asiatic lions. Technical Report, Vol. I submitted to the Gujarat Forest Department. Wildlife Institute of India, Dehra Dun, India, TR-2011/001. 163 p.
- Singh HS (2007) The Gir Ion Panthera lea persica- a natural history, conservation status and future prospect. Pugmark Qumulus Consortium, Ahmedabad, India. 320 p.
- Bervick S (1974) The community of wild ruminants in Gir ecosystem. Ph.D. Partial fulfillment of the requirements for the degree of Doctor of Science in the Yale University, USA. 225 p.
- Røskaft E, Bjerke T, Kaltenborn BP, Linnell JDC, Andersen R (2003) Patterns of self-reported fear towards large carnivores among the Norwegian public. Evol Hum Behav 24: 184–198.
- Vittersø J, Kaltenborn BP, Bjerke T (1998) Attachment to livestock and attitudes toward large carnivores. Anthrozoos 11: 210–217.
- Sinha SP, Pathak BJ, Rawal PP (2004) Man-animal conflicts in and around protected areas-a case study on Gir national park/wildlife sanctuary, Junagadh, Gujarat, India. Tigerpaper 31: 27–32.
- Homewood K, Patti K, Pippa T (editors) (2009) Staying Maasai: Livelihoods, conservation and development in East African rangelands. Springer; New York. 418 p.
- McCabe JT, Leslie PW, DeLuca L (2010) Adopting cultivation to remain pastoralists: the diversification of Maasai livelihoods in northern Tanzania. Hum Ecol 38: 321–334.
- Fair J (2009) Crime-busting to save rare lions. News of the Earth Section. BBC Wildlife, March 2009: 39.
- 90. Check E (2006) The tiger's retreat. Nature 441: 927-930.
- Gopal R, Qureshi Q, Bhardwaj M, Singh RKJ, Jhala YV (2010) Evaluating the status of the endangered tiger *Panthera tigris* and its prey in Panna Tiger Reserve, Madhya Pradesh, India. Oryx 44: 383–398.
- Agarwala M, Kumar S, Treves A, Naughton-Treves L (2010) Paying for wolves in Solapur, India and Wisconsin, USA: comparing compensation rules and practice to understand the goals and politics of wolf conservation. Biol Conserv 143: 2945–2955.
- 93. Gee EP (1964) The wildlife of India. Collins, London, UK. 94 pp.
- Hazzah L, Mulder MB, Frank L (2009) Lions and warriors: social factors underlying declining African lion populations and the effect of incentive-based management in Kenya. Biol Conserv 142: 2428–2437.
- Maclennan SM, Groom RJ, Macdonald DW, Frank LG (2009) Evaluation of a compensation scheme to bring about pastoralist tolerance of lions. Biol Conserv 142: 2419–2427.
- 96. WWF-India (2007) Landscapes of hope: conservation of the tiger, rhino and the Asian elephant. Species Conservation Programme, WWF-India secretariat, New Delhi, India. 78 p. Available: www.wwf.se/source.php?id=1168636. Accessed 2012 Apr 23.
- Ikanda D, Packer C (2008) Ritual vs. retaliatory killing of African lions in the Ngorongoro Conservation Area, Tanzania. Endanger Species Res 6: 67–74.
- Tambling CJ, Druce D, Hayward MW, Castley JG, Adendorff J, et al. (2012) Spatial and temporal changes in group dynamics and range use enable antipredator responses in African buffalo. Ecology 93: 1297–1304.
- Owen-Smith N (2002) Adaptive herbivore ecology: from resources to populations in variable environments. Cambridge University Press, Cambridge. 374 p.

- 100. Banerjee K (2012) Ranging patterns, habitat use and food habits of the satellite lion populations (*Panthera leo persica*) in Gujarat, India. Ph.D. Partial fulfillment of the requirements for the degree of Doctor of Science in the Forest Research Institute University, India. 450 p.
- Karanth KU (2003) Debating conservation as if reality matters. Conservation and Society 1: 65–68.
- 102. Narain S, Panwar HS, Gadgil M, Thapar V, Singh S (2005) Joining the dots: the report of the Tiger Task Force. Project Tiger, Ministry of Environment and Forests, Government of India, New Delhi. 206 p.
- 103. Gujarat Forest Department (2010) Distribution of Asiatic lions in Gir National Park, sanctuary and other areas in 13th Asiatic lion population estimate-2010. Available: http://gujaratforest.gov.in/downloads/lion-censues-20-5-2010.pdf. Accessed 2010 Sep 18.
- 104. Jhala YV, Qureshi Q, Gopal R, Sinha PR (editors) (2011b) Status of the tigers, co-predators, and prey in India. National Tiger Conservation Authority, Govt. of India, New Delhi, and Wildlife Institute of India, Dehradun, India. TR 2011/003. 302 p.