A Comparison of Scent Marking between a Monogamous and Promiscuous Species of *Peromyscus*: Pair Bonded Males Do Not Advertise to Novel Females

Elizabeth A. Becker¹*, Sarah Petruno³, Catherine A. Marler^{1,2}

1 Department of Psychology, University of Wisconsin–Madison, Madison, Wisconsin, United States of America, 2 Department of Zoology, University of Wisconsin–Madison, Madison, Wisconsin, United States of America, 3 Division of Biological Sciences, University of California San Diego, La Jolla, California, United States of America

Abstract

Scent marking can provide behavioral and physiological information including territory ownership and mate advertisement. It is unknown how mating status and pair cohabitation influence marking by males from different social systems. We compared the highly territorial and monogamous California mouse (*Peromyscus californicus*) to the less territorial and promiscuous white-footed mouse (*P. leucopus*). Single and mated males of both species were assigned to one of the following arenas lined with filter paper: control (unscented arena), male scented (previously scent-marked by a male conspecific), or females present (containing females in small cages). As expected, the territorial *P. californicus* scent marked and overmarked an unfamiliar male conspecific's scent marks more frequently than *P. leucopus*. Species differences in responses to novel females were also found based on mating status. The presence of unfamiliar females failed to induce changes in scent marking in pair bonded *P. californicus* even though virgin males increased marking behavior. Pair bonding appears to reduce male advertisement for novel females. This is in contrast to *P. leucopus* males that continue to advertise regardless of mating status. Our data suggest that communication through scent-marking can diverge significantly between species based on mating system and that there are physiological mechanisms that can inhibit responsiveness of males to female cues.

Citation: Becker EA, Petruno S, Marler CA (2012) A Comparison of Scent Marking between a Monogamous and Promiscuous Species of *Peromyscus*: Pair Bonded Males Do Not Advertise to Novel Females. PLoS ONE 7(2): e32002. doi:10.1371/journal.pone.0032002

Editor: Brock Fenton, University of Western Ontario, Canada

Received November 7, 2011; Accepted January 17, 2012; Published February 29, 2012

Copyright: © 2012 Becker et al. This is an open-access article distributed under the terms of the Creative Commons Attribution License, which permits unrestricted use, distribution, and reproduction in any medium, provided the original author and source are credited.

Funding: This research was supported by National Science Foundation grant IOB-0620042 and the Wisconsin Alumni Research Foundation. The funders had no role in study design, data collection and analysis, decision to publish, or preparation of the manuscript.

Competing Interests: The authors have declared that no competing interests exist.

* E-mail: eflorek@wisc.edu

Introduction

Odorant communication has been adopted by a wide range of vertebrate and invertebrate species as a relatively inexpensive mode of communication compared to other types of communication. Among mammals, a wealth of research suggests that scent marking is used to signal receptivity [1] and attract potential mates [2-4], as well as advertise territory ownership [5,6], territorial boundaries [7], competitive ability [5,8-10] and dominance (review by [11]). Chemical signals have a variety of other functions as exemplified by those observed in invertebrates such as food source and location identification [12-13] and synchronization of reproductive behavior [14]. Modulation of chemical signals may be limited compared to other modes of communication such as acoustic signals, but nonetheless we expect some modulation to occur in response to environmental conditions. For example, there may be both social and survivorship (predation risk) [11] consequences for scent-marking marking behavior. Our goal was to examine how the social system influences scent-marking behavior in response to conspecifics from both a territorial and sexual perspective. We wanted to examine how males respond to the scent marks of an unfamiliar male, as well as to the presence of unfamiliar females. Of particular interest was the effect of pair bonding in a monogamous species on scent mark signaling.

One way to test for the function of scent marking is to compare how scent marking patterns differ before and after pair bonding in a monogamous species and then compare that with species that do not form pair bonds. Few studies compare species with different mating systems (but see [15,16]) or levels of territoriality. We studied two closely related species with different mating systems and levels of territoriality. The strictly monogamous [17] California mouse (Peromyscus californicus) is highly aggressive (e.g. [18-23]) and males display year-round territoriality [24]. Moreover, males exhibit an increase in post-encounter testosterone (with no change in corticosterone) after and aggressive encounter that increases future ability to win aggressive encounters with other males [18,19,25-27]. In contrast, the closely related and promiscuous white-footed mouse (Peromyscus leucopus) is less aggressive [28,29], less territorial [30,28], and promiscuous [31]. Males typically have home ranges that overlap those of several females [32] and will adopt a wandering strategy [33,34]to find mates. Males display no increase in testosterone after an aggressive encounter and do not exhibit a significantly increased ability to win after repeated encounters [29,23]. P. californicus males also tend to attack on the back and flank areas, whereas P. leucopus males tend to attack on the snout and face [29] P. californicus males may therefore show more "offensive" aggression while P. leucopus males may show more "defensive" aggression based on definitions

established by [35] We tested the following predictions related to species differences in behavior and pair bond status.

On a species level, with no exposure to conspecific stimuli, if the primary function of scent marking is to mark the boundaries of their territory in order to dissuade intrusion from other males, then we predicted that the territorial P. californicus would scent mark at higher frequencies, especially around the perimeter [6], as compared to *P. leucopus*. Males that are stressed, particularly subordinate males, also urinate around the perimeter, but do so in few areas and typically produce a limited number of "pools" of urine [36]. Similarly, we expected the highly aggressive P. californicus to scent mark and overmark more than P. leucopus if the function is self-advertisement of competitive ability [5,8,10,37]. When exposed to conspecific stimuli, we had different predictions for each species based on mating status (cohabitation with mate versus group housed with other males). We predicted that pairhousing (pair bonding in the case of *P.californicus*) would increase marking behavior in response to a male conspecific scent because of the male's investment in the female and offspring. In P. leucopus, however, we predicted less of a response to a male's scent due to less direct competition between males because of wandering to find mates. We predicted that pair bonding in strictly monogamous males would decrease their response to unfamiliar females. In contrast we predicted that males of the promiscuous P. leucopus would respond to unfamiliar females with a greater frequency of scent marking if the primary focus of scent marking is mate advertisement [2-4].

This is one of the first studies to examine the effect of pair bonding on scent marking behavior and addresses how the function of scent marking may differ between and within species based on the social context (territory establishment, competition, mating) in closely related species.

Materials and Methods

Subjects

We used 106 randomly selected male P. californicus (47; 24 pairhoused, 23 group-housed) and P. leucopus (59; 35 pair-housed, 24 group-housed) mice, ranging in age from six to twelve months, reared in our laboratory colonies at the University of Wisconsin, Madison. Animals were maintained in accordance with the National Institute of Health Guide for the Care and Use of Laboratory Animals. Animal treatment and research protocols were approved by the University of Wisconsin, Madison College of Letters and Sciences Institutional Animal Care and Use Committee (IACUC); L0021-0-03-10. During the standard housing phase, focal males were housed in cages (48.3 cm×26.7 cm×15.6 cm) with either a mate or same-sex conspecifics, as well as food and water available ad libitum. During the testing phase, individuals were placed in a clean glass aquarium (60×30×30 cm) lined with filter paper (Fisher Brand; Qualitative P8; flow rate: fast). The animals were kept under a 14L:10D hour light cycle. We conducted behavioral tests under dim red light 30 min after the initiation of the dark phase. The filter paper was immediately examined under ultraviolet light (20 W) to illuminate urine marks and scent marks were measured as described below.

Scent marking manipulations and urine mark observations

Scent marking tests began by placing the focal male into the filter paper-lined aquarium. Pair-housed and group-housed males were randomly assigned to one of three social contexts; control, male scented, and females present. Individuals in the control context (*P. californicus* = 20, *P. leucopus* = 29) experienced a clean,

previously unmarked arena, whereas individuals in the malescented context (P. californicus = 17, P. leucopus = 17) experienced an arena with filter paper previously scent marked by an unfamiliar male conspecific. In the 'females present' social context (P. californicus = 10, P. leucopus = 13), individuals experienced an arena containing three unfamiliar females in small boxes (11.43×7.62×9.52 cm) with a wood bottom and three sides covered in $\frac{1}{2}$ cm² wire screen. The boxes were placed one inch apart in the center of the cage, which approximately four inches of space between the boxes and the walls of the arena on all sides. These boxes allowed males to see, hear, smell and deposit urine around the females, while keeping the arena free of female urine. Because males scent mark more to estrus than non-estrus females in a non-monogamous vole species [38], we selected three females from three different pairs of parents to increase the likelihood that at least one of them was in estrus. It is unlikely that females cycle together because births occur daily within our colony. Once placed in the aquarium, a male was allowed to move about and mark freely for 30 min, at which time the male was removed and returned to his home cage.

After scent marking, all urine marks were immediately visualized with a UV light and traced in pencil to be scored later by an observer blind to the test treatments. Using a grid overlay of $\frac{1}{2}$ cm², we scored surface area, total number of marks and overmarks and distribution of marks (perimeter versus center of the arena). Surface area was calculated by adopting a commonly used approach which is to count the number of grid boxes with scent marks in them and dividing by the total number of boxes e.g. [39]. To measure distribution of urine marks, a small rectangle (5 cm from each outer wall) was drawn on the grid. Urine marks deposited inside the rectangle were counted as center marks whereas urine marks deposited outside of the rectangle were considered perimeter marks.

Data Quantification and Statistical Analysis

Data were analyzed using analysis of variance (ANOVA) followed by independent samples T-testing for comparisons between groups. Tests of specific *a priori* hypotheses were conducted using Bonferroni adjusted alpha levels. Because of methodological differences, comparisons between responses to male scent marked and female's present were not made, instead each group was independently compare to the control for that species. Our species comparisons were limited to main effects and species by social context interactions We excluded further between-species analyses (three-way interactions between species, social context and mating status) because sample sizes are too small for the number of corrections needed. All statistical analyses were conducted using the computer program SPSS (version 18.0, SPSS, Inc., Chicago, IL).

Results

We found no main effect of species on surface area scentmarked (*P. californicus* or *P. leucopus*) (F(1,105) = 1.738, p = 0.19), mating status (paired or group-housed) (F(1,105) = 0.582, p = 0.45) or social context (control, male scented, or females present) (F(1,105) = 0.085, p = 0.92). Because there was no difference in estimated surface area between the species we statistically compared the two species.

Total number of scent marks

As predicted, there was a significant main effect of species on total number of marks deposited. The territorial *P. californicus* marked more (Mean = 227.72, SE = 35.45), than did *P. leucopus*

(Mean = 127.66, SE = 17.96, t(105) = 2.670, p = 0.009). This difference remained when surface area was used as a covariate (F(1,105) = 4.889, p = 0.029).

Our analyses also revealed a significant two-way interaction between species and social context (F(1,105) = 4.019, p = 0.021) (Figure 1). Tests of the *a priori* hypotheses were conducted using Bonferonni adjusted levels of 0.007 per test (0.05/7). Results for all pairwise comparisons are as follows. Male *P. californicus* (Mean = 116.84, SE = 26.11) and *P. leucopus* (Mean = 124.55, SE = 29.04) did not differ in total marks deposited in the control context (t(1, 49) = -0.188, p = 0.852), or with unfamiliar females present (t(1, 23) = 1.390, p = 0.179). However, male *P. californicus* marked more in response to a male conspecific (Mean = 313.35, SE = 64.44) than *P. leucopus* (Mean = 103.00, SE = 22.03, t(1, 32) = 3.089, p = 0.004).

Results of within-species comparisons (collapsed across mating status) indicated that *P. californicus* marked more in response to the male-marked arena (Mean = 313.35, SE = 64.44) than in the control arena (Mean = 116.79, SE = 26.12, t(1, 35) = -2.99, p = 0.005). There was a non-significant trend (due to large number of corrections) for male *P. californicus* to exhibit greater marking behavior in response to females (Mean = 304.00, SE = 100.00) than in the control arena (Mean = 166.85, SE = 26.12, t(1, 23) = -1.39, p = 0.025). *P. leucopus* showed no difference from control levels in marking behavior in any of the social contexts

(male stimuli; t(1,45) = 0.518, p = 0.607; female stimuli; t(1,29) = -1.471, p = 0.152). Because no differences in *P. leucopus* were found, we limited further analyses to *P. californicus*.

A significant two-way interaction (F(5,47) = 4.085, p = 0.004)(Figure 2) between social context (control, male scented, or females present) and mating status in P. californicus was found. Pairwise within species a priori hypotheses were tested using Bonferonni adjusted levels of 0.007 per test (0.05/7). In the control arena, mated (bonded, in the case of P. californicus) males marked at higher levels (Mean = 193.5, SE = 36.58), as compared to group housed (virgin) males (Mean = 40.1, SE = 15.30, t(1,20 = 3.86, p = 0.001). Virgin males marked at significantly higher levels when females are present (Mean = 436.17, SE = 142.83), as compared to the control arena (Mean = 40.1, SE = 15.30, t(1,16) = -3.607, p = 0.003). In contrast, bonded males showed no difference in marking between the control arena (Mean = 193.5, SE = 36.58), and one that contained unfamiliar females (Mean = 105.75, SE = 46.47, t(1, 14) = 1.34, p = 0.20). We found a non-significant trend (due to Bonferroni corrections) for both virgin (Mean = 234.00, SE = 92.359, t(1, 18) = -2.315, p = 0.034) and bonded (Mean = 383.89, SE = 87.939, t(1, 19) = -2.07, p = 0.05) males to increase marking in an arena previously marked by a male conspecific as compared to the control arena (Mean = 40.10, SE = 15.304 and Mean = 193.50, SE = 35.582, respectively).

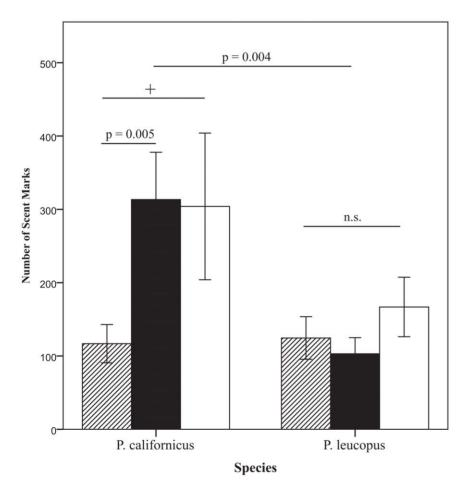


Figure 1. Species differences in total number of scent marks deposited by focal males (Mean \pm SE) in response to various social stimuli; control context (hatched bars), male context (black bars), female context (open bars). The+represents a non-significant trend; p = 0.025.

doi:10.1371/journal.pone.0032002.g001

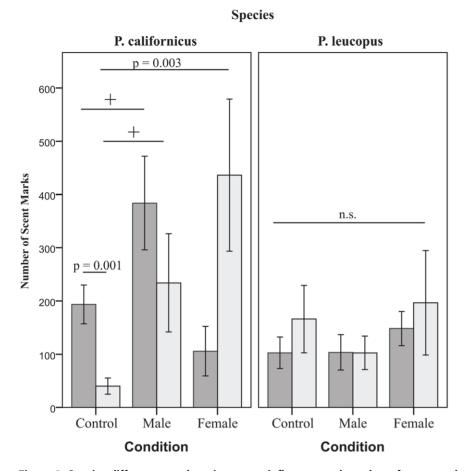


Figure 2. Species differences and mating status influence total number of scent marks deposited by focal males (Mean \pm SE) in response to various social stimuli. Dark gray bars represent pair-housed males, while light gray bars represent group housed (virgin) males. The+denotes non-significant trends for response to male stimuli in pair bonded and single *P. californicus*; *p* = 0.05 and *p* = 0.03 respectively. doi:10.1371/journal.pone.0032002.g002

Overmarking

As predicted, a main effect of species on number of overmarks deposited was found (F(1, 105) = 6.503, p < 0.02) such that *P. californicus* (Mean = 22.94, SE = 5.995) overmarked more than *P. leucopus* (Mean = 6.25, SE = 1.709, t(33) = 2.607, p = 0.014), but no significant interaction between species and mating status was found.

Moreover our analysis revealed a significant main effect of species on percent of conspecific donor scent marks overmarked by the focal animal (F(1, 105) = 7.957, p < 0.009). *P. californicus* males (Mean = 0.189, SE = 0.046) overmarked a larger percentage of conspecific marks than did *P. leucopus* males (Mean = 0.043, SE = 0.008), t(32) = 2.926, p = 0.006). No significant interaction between species and mating status was found.

Distribution of scent marks

We examined the distribution of scent marks around the perimeter of the arena and found no main effect of species on distribution of urine deposited on the perimeter (F(1, 105) = 1.729, p < 0.2). However, there was a significant three-way interaction (F(2, 105) = 3.945, p < 0.02) between species, mating status and social context (control, male scented, or females present) such that both social context and mating status influence perimeter marking in *P. californicus*, but not in *P. leucopus* (Figure 3). The within-species pairwise comparisons were conducted, as above, using Bonferonni adjusted levels of 0.007 per test (0.05/7). In the control arena,

bonded male *P. californicus* (Mean = 59.5, SE = 11.471) deposited more marks around the outer perimeter than virgin males (Mean = 10.2, SE = 4.297, t(20) = 4.025, p = 0.001). Consistent with total number of marks, virgin males marked around the perimeter at significantly higher levels when females are present (Mean = 253.00, SE = 77.654), as compared to the control arena (Mean = 10.2, SE = 4.297, t(1, 16) = -4.117, p = 0.001). In contrast, bonded males showed no difference in perimeter marking between the control arena (Mean = 59.5, SE = 11.471), and one that contains novel females (Mean = 64.00, SE = 26.892), t(1, 14) = -0.184, p = 0.9).

Discussion

It is widely accepted that mammals scent mark their territories. Several alternative hypotheses about the function of these signals have been proposed, reviewed by [5,40]. Few studies, however, examine whether this signal can have multiple functions or recipients. Here we examine three non-mutually exclusive, classic hypotheses; demarcation of territorial boundaries, advertisement of competitive ability, and advertisement for potential mates in two closely related species, the highly territorial and monogamous *P. californicus* and the less territorial and promiscuous *P. leucopus*. With classical views in mind, we made several predictions regarding between and within species differences based on our understanding of *Peromyscus* territoriality and mating strategies. We tested

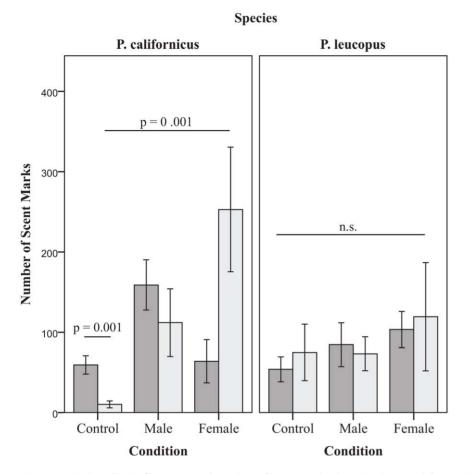


Figure 3. Pair bonding influences total number of scent marks deposited around the perimeter of the arena by focal males (Mean ± SE) in response to male and female stimuli. Dark gray bars represent bonded males and light gray bars represent group housed (virgin) males. doi:10.1371/journal.pone.0032002.g003

previously posed hypotheses and also reveal novel findings regarding the effect of pair bonding on chemical communication.

Scent marking behavior may be expected to evolve when the benefits gained from marking exceed the energetic costs [41] and predation risks [42–44] of such behavior. Such benefits may include a reduction in territory intrusions and agonistic encounters if scent marks function to advertise territory ownership and competitive ability, and also reproductive advantage if the function of marking is attracting females (see below). Our findings support previous work indicating plasticity in marking behavior with respect to costs and benefits in *Peromyscus* mice [45] and more generally suggest that scent marks may serve multiple functions that change with pair bond status and level of territoriality.

Territorial Boundaries and Ownership

Scent marking is most often associated with territory ownership and defense, as scent marks provide physical evidence of dominion and are commonly used by territorial species to delineate territorial boundaries and to deter or intimidate potential conspecific intruders [5,7,46–48]. Males often defend territories to exclude reproductive rivals and to attract females by controlling access to resources. Further, mating may increase defense, as pair bonding can increase aggression in some species (e.g. prairie voles [49,50]). In support of the territorial defense hypothesis, we found that both single and bonded male *P. californicus* increased scentmarking around the perimeter of their observation cages in the presence of unfamiliar male scent marks compared to the controls. Also consistent, single male *P. californicus* dramatically increased their perimeter marking behavior in the presence of novel females, whereas bonded males failed to respond to non-mates. Unsurprisingly the less territorial *P. leucopus* did not alter their perimeter marking behavior in response to male stimuli. This finding is consistent with hypotheses that territorial species conduct more perimeter marking than nonterritorial species to delineate their territories. This was found despite the lack of difference in overall frequency of marking between the two species in the control condition.

Advertisement of Competitive Ability

Males use scent marks, which provide reliable and lasting information about the competitive ability of an individual [4,9,51] to advertise identity and presence [52–54] as well as assess competitive ability of a territory holder [39]. Socially dominant animals are more likely to scent mark than submissive animals [55,36]. Further, animals that advertise high competitive ability are less likely to be challenged [56]. Consistent with the advertisement hypothesis, males of the territorial *P. californicus* scent mark and overmark more in response to a same-sex conspecific than the closely related and less territorial *P. leucopus*. *P. leucopus* males may scent mark less, or more randomly, to avoid competitive interactions e.g. [57–59] as detection by the firstmarker (potential territory owner) will often elicit attacks [60].

Mate Advertisement

Scent marking behavior may also function as a reproductive strategy to attract mates as females sometimes choose potential mates according to their territorial residence among other things [52,8,15]. Evidence from choice studies indicate that females choose mates based on chemical cues found in urine marks [61]. Accordingly, male mice increase their scent marking when they encounter unfamiliar females [62]. In the wild, P. leucopus males typically have home ranges that overlap those of several females [32] and mate promiscuously [31], in contrast to P. californicus who exhibit territoriality and strict monogamy [17]. Scent marking by males from promiscuous species, and by single males from monogamous species, in the process of searching for a potential mate (e.g. wolves [63]), may be used to advertise to females. Consistent with this idea, when presented with novel female stimuli, single (non-bonded) P. californicus males marked more frequently. Bonded P. californicus males showed no difference in marking behavior in response to novel females, which suggests that bonded males suppress advertisement to potential mates outside of the pair bond. This is intriguing because it provides further evidence of fidelity in this strictly monogamous species. We found no differences in marking behavior between any of the various social stimuli in P. leucopus. Our results therefore provide support for the mate attraction hypothesis, but only in the territorial species.

Multiple Functions of Scent Marking in Peromyscus

The findings of the current study provide support for several classic hypotheses. No single function appears to account for the marking behavior of *Peromyscus*, likely because scent-marking in a novel environment is functioning differently in territorial versus non-territorial species, and, as found in our study, can serve multiple functions in territorial species. *P. californicus* exhibit plasticity within and between social contexts, in some instances, increasing responses to both male and female stimuli. What is particularly interesting is the influence of mating strategy (strict monogamy) on marking behavior in *P. californicus* males. In essence, pair bonding dampens behavioral responses to novel

References

- Zeigler TE, Epple G, Snowdon CT, Porter TA, Belcher AM, et al. (1993) Detection of the chemical signal of ovulation in the cotton-top tamarin, *Saguinus oedipus*. Animal Behavior 45: 313–322.
- Johnston RE, Sorokin ES, Ferkin MH (1997a) Female voles discriminate males' over-marks and prefer top-scent males. Animal Behavior 54: 679–690.
- Johnston RE, Sorokin ES, Ferkin MH (1997b) Scent counter-marking by male meadow voles: females prefer the top-scent male. Ethology 103: 443–453.
- Rich TJ, Hurst JL (1998) Scent marks as reliable signals of the competitive ability of mates. Animal Behavior 56: 727–735.
- Gosling LM (1982) A reassessment of the function of scent marking in territories. Zeitschrift f
 ür Tierpsychologie 60: 89–118.
- Gosling LM, Roberts SC (2001) Testing ideas about the function of scent marks in territories from spatial patterns. Animal Behavior 62: F7–F10.
- Gorman ML (1990) Scent marking strategies in mammals. Revue Suisse Zoologie 97: 3–29.
- Hurst JL, Rich TJ (1999) Scent marks as competitive signals of mate quality. In: Johnston RE, Muller-Schwarze D, Sorensen P, eds. Advances in Chemical Communication in Vertebrates. New York: Plenum.
- Rich TJ, Hurst JL (1999) The competing countermarks hypothesis: reliable assessment of competitive ability by potential mates. Animal Behavior 58: 1027–1037.
- Malone N, Armstrong SD, Humphries RE, Beynon RJ, Hurst JL (2005) New York. The signaling of competitive ability by male house mice. In: Mason RT, Le Master MP, Muller-Schwarze D, eds. Chemical Signals in Vertebrates 10.
- Arakawa H, Blanchard DC, Arakawa K, Dunlap C, Blanchard RJ (2008) Scent marking behavior as an odorant communication in mice. Neuroscience and Biobehavioral Reviews 32: 1236–1248.
- von Frisch K (1967) The Dance Language and Orientation of Bees. Cambridge, MA: Harvard University Press.
- 13. Hölldobler B, Wilson EO (1990) The Ants. Cambridge, MA: Belknap Press.

females, suggesting that bonded males may decrease their allocation of time and energy towards advertising for females in a novel environment. There may also be immediate costs to scent marking, such as attracting predators [41–43,64], resulting in selection against scent marking unless there are benefits outweighing the costs such as attracting females. This effect of pair bonding may be unique to strictly monogamous species or may extend to species that are socially monogamous (pair bonded, but will mate outside the pair).

One caveat to add to our interpretations is whether the results could be explained by a difference in the anxious and fearful responses of the two species because this trait can vary among *Peromyscus* species [65]. As there was no difference between species in surface area covered by marks, it seems unlikely that one species was pooling urine which is typical of stressed individuals such as subordinates [36].

For *P. leucopus*, scent marking does not appear to be directed toward specific male or female stimuli, but rather a general advertisement of presence such as seen in the prairie vole [53]. This does not exclude the possibility that scent marking is used as a form of communication in promiscuous species [44]. There may be something unique that differs in the chemical signals themselves that is not based on frequency [66] or differences may not have been detected in this paradigm. The current findings further elucidate our understanding of the function of scent marking behavior by considering the role of cohabitation with a mate.

Acknowledgments

The authors thank Nurilign Mohamed Ahmed, Lauren Goetch, Theresa Gray and Brent Wittig for assistance with data collection and Sarah Jane Alger for thoughtful review of the manuscript.

Author Contributions

Conceived and designed the experiments: EAB SP CAM. Performed the experiments: EAB SP. Analyzed the data: EAB. Contributed reagents/ materials/analysis tools: CAM. Wrote the paper: EAB CAM.

- Sorensen PW, Stacey NE (2004) Brief review of fish pheromones and discussion of their possible uses in the control of non-indigenous teleost fishes. New Zealand Journal of Marine and Freshwater Research 38: 399–417.
- Woodward RL, Bartos K, Ferkin MH (2000) Meadow voles (*Microtus pennsylvanicus*) differ in their response to over-marks from opposite- and samesex conspecifics. Ethology 106: 979–992.
- Ferkin MH, Li HZ, Leonard ST (2004a) Meadow voles and prairie voles differ in the percentage of conspecific marks they over-mark. Acta Ethologica 7: 1–7.
- Ribble DO (1991) The monogamous mating system of *Peromyscus californicus* as revealed by DNA fingerprinting. Behavioral Ecology and Sociobiology 29: 161–166.
- Bester-Meredith J, Young L, Marler CA (1999) Species differences in paternal behavior and aggression in *Peromyscus* and their associations with vasopressin immunoreactivity and receptors. Hormones and Behavior 36: 25–38.
- Bester-Meredith J, Marler CA (2001) Vasopressin and aggression in crossfostered California mice and white-footed mice. Hormones and Behavior 40: 51–64.
- Marler CA, Bester-Meredith J, Trainor BC (2003) Paternal Behavior and Aggression: Endocrine Mechanisms and Nongenomic Transmission of Behavior. In: Slater PJB, Rosenblatt SJ, Snowdon CT, Roper TJ, eds. Advances in the Study of Behavior. New York: Academic Press.
- Bester-Meredith J, Marler CA (2003) The association between male offspring aggression and paternal and maternal behavior of *Peromyscus* mice. Ethology 109: 797–808.
- Oyegbile T, Marler CA (2005) Winning fights elevates Testosterone levels in California mice and enhances future ability to win fights. Hormones and Behavior 48: 259–267.
- Fuxjager MJ, Marler CA (2010) How and why the winner effect forms: influences of contest environment and species differences. Behavioral Ecology 21: 237–245.

- 24. Ribble DO (1990) Population and social dynamics of the California mouse (*Peromyscus californicus*). PhD dissertation, University of California at Berkeley.
- Marler CA, Trainor BC, Davis ES (2005) Aggression and paternal behavior. Current Directions in Psychological Science 14: 163–166.
- Trainor BC, Bird IM, Marler CA (2004) Opposing hormonal mechanisms of aggression revealed through short-lived testosterone manipulations and multiple winning experience. Hormones and Behavior 45: 115–121.
- Fuxjager MJ, Oyegbile TO, Marler CA (2011) Independent and additive contributions of postvictory testosterone and social experience to the development of the winner effect. Endocrinology 152: 3422–3429.
- Wolff JO, Freeberg MH, Dueser RD (1983) Interspecific territoriality in two sympatric species of *Peromyscus* (Rodentia:Cricetidae). Behavioral Ecology and Sociobiology 12: 237–242.
- Oyegbile TO, Marler CA (2006) Weak winner effect in a less aggressive mammal: correlations with corticosterone but not testosterone. Physiology and Behavior 89(2): 171–179.
- Dewsbury DA (1983) A comparative study of rodent social behavior in a seminatural enclosure. Aggressive Behavior 9(3): 207–215.
- Xi X, Millar JS (1991) Genetic evidence of promiscuity in *Peromyscus leucopus*. Behavioral Ecology and Sociobiology 28: 171–178.
- Wolff JO (1989) Social behavior. Lubbock, TX. In: Kirkland Jr. GL, ed. Advances in the Study of Peromyscus (Rodentia) Texas Tech University Press.
- Gottfried BM (1981) A seasonal analysis of small mammal populations on woodlot islands. Canadian Journal of Zoology 60: 1660–1664.
- Wolff JO, Cicerello DM (1989) Field evidence for sexual selection and resource competition infanticide in white-footed mice. Animal Behavior 38: 637–642.
- Blanchard RJ, Wall PM, Blanchard DC (2003) Problems in the study of rodent aggression. Hormones and Behaviour 44: 161–170.
- Desjardins C, Maruniak JA, Bronson FH (1973) Social rank in the house mouse: differentiation revealed by ultraviolet of urinary marking patterns. Science 182: 939–941.
- Hurst JL, Benyon RJ (2004) Scent wars: the chemobiology of competitive signaling in mice. BioEssays 26: 1288–1298.
- Ferkin MH, Lee DN, Leonard ST (2004b) The reproductive state of female voles affects their scent marking behavior and the responses of male conspecifics to such marks. Ethology 110: 257–272.
- Arakawa H, Arakawa K, Blanchard DC, Blanchard RJ (2009) Social features of scent-donor mice modulate scent marking of C57BL/6J recipient males. Behavioral Brain Research 205: 138–145.
- Humphries RE, Robertson DHL, Beynon RJ, Hurst JL (1999) Unraveling the chemical basis of competitive scent marking in house mice. Animal Behaviour 58: 1177–1190.
- Gosling LM, Roberts SC, Thornton EA, Andrew MJ (2000) Life history costs of olfactory status signaling in mice. Behavioral Ecology and Sociobiology 48: 328–332.
- Koivula M, Viitala J (1999) Rough-legged buzzards use vole scent marks to assess hunting areas. Journal of Avian Biology 30: 329–332.
- Roberts SC, Gosling LM, Thornton EA, McClung J (2001) Scent-marking by male mice under the risk of predation. Behavioral Ecology 12: 698–705.
- Probst R, Pavlicev M, Viitala J (2002) UV reflecting vole scent marks attract a passerine, the great grey shrike *Lanius excubitor*. Journal of Avian Biology 33: 437–440.
- Fuxjager MJ, Montgomery JL, Becker EA, Marler CA (2010) Deciding to win: interactive effects of residency, resources, and 'boldness' on contest outcome in white-footed mice. Animal Behaviour 80: 921–927.

- Hurst JL (1993) The priming effects of urine substrate marks on interactions between male house mice *Mus musculus domesticus*, Schwarz & Schwarz. Animal Behavior 45: 55–81.
- Brown RE, McDonald DW (1985) Social odours in mammals, Vol. 1 & 2. Oxford University Press, Oxford.
- Roberts SC, Dunbar RÍM (2000) Female territoriality and the function of scentmarking in a monogamous antelope (*Oreotragus oreotragus*). Behavioral Ecology and Sociobiology 47: 417–423.
- Carter CS, DeVries AC, Getz LL (1995) Physiological substrates of mammalian monogamy: the prairie vole model. Neuroscience and Biobehavioral Reviews 19: 303–314.
- Wang Z, Hulihan TJ, Insel TR (1997) Sexual and social experience is associated with different patterns of behavioral and neural activation in male prairie voles. Brain Research 767: 321–332.
- Ferkin MH (1999a) Meadow voles (*Microtus pennsylvanicus Arvicolidas*), over-mark and adjacent mark the scent marks of same-sex conspecifics. Ethology 105: 825–837.
- Johnston RE (1983) Chemical signals and reproductive behavior. In Vandenbergh JG, ed. Pheromones and reproduction in mammals. New York: Academic Press.
- Thomas SA, Wolff JO (2002) Scent marking in voles: a reassessment of over marking, counter marking, and self-advertisement. Ethology 108: 51–62.
- Thomas SA (2002) Scent marking and mate choice in the prairie vole (*Microtus ochrogaster*), Animal Behavior 63: 1121–1127.
- Lisberg AE, Snowdon CT (2011) Effects of sex, social status, and gonadectomy on countermarking by domestic dogs, *Canis familiaris*. Animal Behavior 81: 757–764.
- Maynard Smith J, Price GR (1973) The logic of animal conflict. Nature 246: 15–18.
- Ferkin MH, Mech SG, Paz-y-Mino CG (2001) Scent marking in meadow voles and prairie voles: a test of three hypotheses. Behaviour 138: 1319–1336.
- Gosling LM, Atkinson NW, Collins SA, Roberts RJ, Walters RL (1996) Avoidance of scent marked areas depends on the intruder's size. Behaviour 133: 491–502.
- Gorman ML, Stone RD (1990) Mutual avoidance by European moles *Talpa* europaea. In MacDonlad DW, Müller-Schwarze D, Natynczuk SE, eds. Chemical Signal in Vertebrates 5. New York: Oxford University Press.
- 60. Gosling LM (1990) Scent marking by resource holders: Alternative mechanisms for advertising the costs of competition. In MacDonlad DW, Müller-Schwarze D, Natynczuk SE, eds. Chemical Signal in Vertebrates 5. New York: Oxford University Press.
- Johansson BG, Jones TM (2007) The role of chemical communication in mate choice. Biological Reveiws 82: 265–289.
- Zala SM, Potts WK, Penn DJ (2004) Scent-marking displays provide honest signals of health and infection. Behavioral Ecology 15: 338–344.
- Rothman RJ, Mech LD (1979) Scent marking in lone wolves and newly formed pairs. Animal Behavior 27: 750–760.
- Kellie A, Dain SJ, Banks PB (2004) Ultraviolet properties of Australian mammal urine. Journal of Comparative Physiology 19: 429–435.
- Martin LB, II, Trainor BC, Finy MS, Nelson RJ (2007) HPA activity and neotic and anxiety-like behavior vary among *Peromyscus* species. General and Comparative Endocrinology 151: 342–350.
- Janotova K, Stopka P (2011) The level of major urinary proteins is socially regulated in wild *Mus musculus musculus*. Journal of Chemical Ecology 37: 647–656.