

Mindfulness-Based Therapies in the Treatment of Somatization Disorders: A Systematic Review and Meta-Analysis

Shaheen E. Lakhan*, Kerry L. Schofield

Global Neuroscience Initiative Foundation, Los Angeles, California, United States of America

Abstract

Background: Mindfulness-based therapy (MBT) has been used effectively to treat a variety of physical and psychological disorders, including depression, anxiety, and chronic pain. Recently, several lines of research have explored the potential for mindfulness-therapy in treating somatization disorders, including fibromyalgia, chronic fatigue syndrome, and irritable bowel syndrome.

Methods: Thirteen studies were identified as fulfilling the present criteria of employing randomized controlled trials to determine the efficacy of any form of MBT in treating somatization disorders. A meta-analysis of the effects of mindfulness-based therapy on pain, symptom severity, quality of life, depression, and anxiety was performed to determine the potential of this form of treatment.

Findings: While limited in power, the meta-analysis indicated a small to moderate positive effect of MBT (compared to wait-list or support group controls) in reducing pain (SMD = -0.21, 95% Cl: -0.37, -0.03; p<0.05), symptom severity (SMD = -0.40, 95% Cl: -0.54, -0.26; p<0.001), depression (SMD = -0.23, 95% Cl: -0.40, -0.07, p<0.01), and anxiety (SMD = -0.20, 95% Cl: -0.42, 0.02, p=0.07) associated with somatization disorders, and improving quality of life (SMD = 0.39, 95% Cl: 0.19, 0.59; p<0.001) in patients with this disorder. Subgroup analyses indicated that the efficacy of MBT was most consistent for irritable bowel syndrome (p<0.001 for pain, symptom severity, and quality of life), and that mindfulness-based stress reduction (MBSR) and mindfulness-based cognitive therapy (MCBT) were more effective than eclectic/unspecified MBT.

Conclusions: Preliminary evidence suggests that MBT may be effective in treating at least some aspects of somatization disorders. Further research is warranted.

Citation: Lakhan SE, Schofield KL (2013) Mindfulness-Based Therapies in the Treatment of Somatization Disorders: A Systematic Review and Meta-Analysis. PLoS ONE 8(8): e71834. doi:10.1371/journal.pone.0071834

Editor: Margaret Sampson, Children's Hospital of Eastern Ontario, Canada

Received March 26, 2013; Accepted July 2, 2013; Published August 26, 2013

Copyright: © 2013 Lakhan, Schofield. This is an open-access article distributed under the terms of the Creative Commons Attribution License, which permits unrestricted use, distribution, and reproduction in any medium, provided the original author and source are credited.

1

Funding: The authors have no support or funding to report.

Competing Interests: The authors have declared that no competing interests exist.

* E-mail: slakhan@gnif.org

Introduction

Mindfulness-based therapies (MBT) are a clinical application of principles found in Buddhism and other spiritual practices, involving the key element of nonjudgmental acceptance of physical pain or psychological distress, thereby reducing the tendency to ruminate over and catastrophise these experiences [1–3]. Interest in applying mindfulness as a therapy developed in Western practice in the late 1970s; early on, the technique of mindfulness-based stress reduction (MBSR) was applied in the treatment of chronic pain [4]. Jon Kabat-Zinn defines mindfulness as "the awareness that emerges through paying attention on purpose, in the present moment, and nonjudgementally to the unfolding of experience moment by moment," (Kabat-Zinn, 2003, pp.145–146). Mindfulness has been suggested to be effective via four mechanisms: attention regulation, body awareness, emotion regulation, and changes in perspective on the self [5].

Combining elements of MBSR with approaches from cognitive psychology and cognitive-behavioral therapy (CBT) led to the development of mindfulness-based cognitive therapy (MBCT), initially presented as Attentional Control Training [6], and primarily focussed on treating major depression [7,8]. Over the last several decades, MBT have been applied in treating a variety of physical and psychological disorders. Detailed recent reviews of the use of MBSR, MBCT and other mindfulness and meditation-based approaches in the treatment of depression, anxiety, psychosis, addiction, and physical pain symptoms can be found in Fjorback & Walach [9], Keng et al. [3], and Mars & Abbey [10]. While recognising that mindfulness-based programs can be used in a variety of ways to promote self awareness and personal growth, the primary focus of the present study is on the efficacy of such programs for reducing symptom severity in somatization disorders; the term MBT will therefore be used for present purposes.

Mindfulness and CBT for Chronic Pain

A number of studies have found psychological therapies, including traditional CBT, to be somewhat effective in the treatment of chronic pain (see [11,12] for reviews). However, effect sizes for CBT have tended to be moderate [11] while some patients fail to benefit [13]. MBTs have been found to be particularly effective in helping patients to manage chronic pain. A recent systematic review and meta-analysis found that while effect sizes are small to moderate, there is evidence that acceptance and mindfulness play an important role in the acceptance of chronic pain [13].

Mindfulness and Somatization Disorders

Somatization disorders are characterised by chronic, medically unexplained, treatment-resistant symptoms, combining psychological distress with chronic physical pain or discomfort [14]. Specific somatization disorders include chronic fatigue syndrome (CFS), irritable bowel syndrome (IBS), and fibromyalgia. Studies suggest that CBT has some effectiveness in treating somatization disorders (see [15] for a review) and that cognitive models provide an

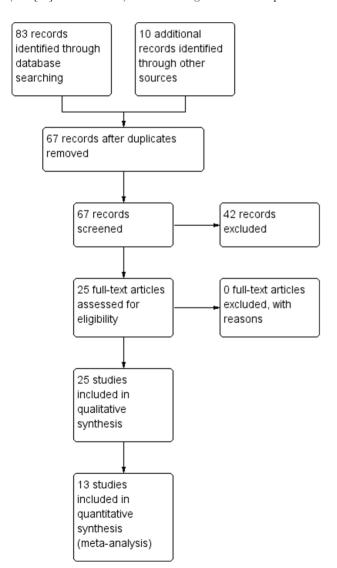


Figure 1. PRISMA diagram showing number of screened, included, and excluded studies.

doi:10.1371/journal.pone.0071834.g001

appropriate theoretical framework for understanding these complex conditions [16]. However, the limitations of CBT noted above apply equally to somatization disorders - for example, only 30% of patients with CFS experience full recovery following conventional CBT [17]. In the last decade in particular, there has been rising interest in exploring MBT in the context of fibromyalgia, CFS and IBS.

Study Rationale

Mindfulness therapy for somatization disorders is a new approach, for which only a relatively small number of randomized controlled trials currently exist. Previous reviews and metaanalyses have included some of these trials; however, 1) some reviews have grouped MBT in with other complementary "mindbody" approaches, while others have pooled somatization disorders with other chronic pain conditions, 2) those reviews which have included CFS and fibromyalgia have not also included IBS, or mixed presentation somatization disorders, and 3) even in subgroup analyses, only a very small number of randomized controlled trials (RCTs) for the relevant therapy and condition have been included. The present review and meta-analysis, therefore, aims to include all randomized controlled trials from studies which have 1) employed specifically MBT, and 2) involve patients diagnosed specifically with somatization disorder, including IBS and mixed presentations, as well as CFS and fibromyalgia.

Methods

Literature Search Strategy

The meta-analysis was performed using Cochrane and PRISMA guidelines [18] (Checklist S1). Studies were identified using PubMed, ScienceDirect, and the Cochrane Library, with the following search criteria: 1) study conducted between the first available year and December 2012; 2) key words: mindfulness, MCBT, MBSR, meditation AND fibromyalgia, chronic fatigue syndrome, CFS, irritable bowel syndrome, IBS, somatization. A manual review of references for each identified study, review, and meta-analysis was also conducted.

Selection of Studies

Studies were considered acceptable for inclusion in the systematic review if they met the following criteria: 1) MBT was employed (sometimes in conjunction with movement-based therapy, such as yoga or Qigong); 2) patients in the sample had received a diagnosis of fibromyalgia, CFS, IBS, or nonspecified/mixed somatization disorder; and 3) an adult sample was used (18 years or older). Uncontrolled pilot studies, follow-ups, and experimental protocols were accepted for inclusion in the review section of the paper.

For meta-analysis, papers were excluded based on the following criteria: 1) the study was an uncontrolled or partially controlled pilot study (i.e. the method used was not RCT); 2) the study was a case study or included less than six patients in the treatment group (after [19]); 3) insufficient data were available to calculate effect sizes; 4) a pharmaceutical intervention was being trialled in addition to MBT; and 5) movement therapy in the absence of mindfulness was used.

Studies were excluded before review stage as they were either not full-length, peer-reviewed papers (comprising reports of poster or oral conference presentations, letters, comments, editorials) or were themselves reviews of more general MBT or somatization-related research.

 Table 1. Characteristics of included studies for meta-analysis.

Study	Type	z		Female (%)		Intervention	Control	Assessed Outcomes	Findings
		Exp.	Control	Exp.	Control				
Astin et al, 2003 [27]	FM	64	64	98.40	100.00	Mindfulness meditation and Qigong	Education/ support	Pain (myalgic score), symptom severity (FIQ), depression (BDI)	Significant improvement in all groups
Carson et al, 2010 [37]	Æ	25	28	100.00	100.00	Mindfulness meditation and yoga	Wait-list	Pain (myalgic score), symptom severity (FIQ)	Greater improvement in experimental group on symptoms severity
Goldenberg et al, 1994 [38]	ΕM	79	42	00.06	97.00	Stress-reduction CBT with mindfulness	Wait list and not- interested	Pain (VAS); symptom severity (FIQ)	Greater improvement in experimental group on pain; symptom severity showed borderline greater improvement
Grossman et al, 2007 [39]	Æ	39	13	100.00	100.00	MBSR	Education/support/r elaxation/ exercise	Pain (VAS), QoL (Quality of Life Profile for the Chronically III), depression (HADS), anxiety (HADS)	Significantly greater improvement in experimental compared to control group on all measures
Schmidt et al, 2011 [40]	ΕM	53	115	100.00	100.00	MBSR	Active control procedure and wait list	Symptom severity (FIQ), QoL (Health Related Quality of Life Scale), depression (CES-D), anxiety (STA))	Significant improvement in all groups
Sephton et al, 2007 [30]	FM	51	39	100.00	100.00	MBSR	Wait list	Depression (BDI)	Significantly greater improvement in experimental compared to control group
Rimes et al, 2011 [43]	CFS	16	19	75.00	89.00	МВСТ	Wait list	Symptom severity (Chalder Fatigue Scale), depression (HADS), anxiety (HADS)	Significantly greater improvement in experimental compared to control group on symptom severity and depression
Gaylord et al, 2011 [53]	1BS	36	36	100.00	100.00	Mindfulness-based pain and stress management	Support group	Pain (abdominal pain subscale of IBS-SS), symptom severity (IBS-SS total score), QoL (IBS-QoL), depression (BSI-18), anxiety (BSI-18)	Significantly greater improvement in experimental compared to control group on symptom severity; significant improvement on the other scales only at 3 month follow up
Ljotsson et al, 2010 [51]	IBS	42	43	83.00	86.00	МВСТ	Wait list	Pain (gastrointestinal symptom diary), symptom severity (IBS-GSS); QoL (IBS-QoL), depression (MADRS-S)	Significantly greater improvement in experimental compared to control group on all outcomes
Zernicke et al, 2012 [56]	IBS	43	47	90.30	87.20	MBSR	Wait list	Symptom severity (IBS-SS), QoL (IBS-QoL)	Significantly greater improvement in experimental compared to control group on symptom severity, both groups improved over time on QoL
Fjorback et al, 2012 [57]	v	29	09	00.00	80.00	Mindfulness therapy	Enhanced treatment as usual	Physical health (5F-36, PCS), Other health-related quality of life measures (5F-36), Illness worry (Whitely-8), Physical symptoms (SCL-90), anxiety and depression (SCL-8)	No difference between experimental and control groups

	نے
3	
ί	J
,	•
_	U
3	0
ŕ	9
Ť	

Study	Туре	z		Female (%)		Intervention	Control	Assessed Outcomes	Findings
		Exp.	Exp. Control	Exp.	Control				
ampalli et al, :009 [59]	S	50 26	26	100.00	100.00	MBSR	Wait list	Symptom severity (somatization subscale of SCL-90-R), depression (SCL-90-R), anxiety (SCL-90-R)	Significant improvement in experimental group but not control group on all measures

Questionnaire; FM = fibromyalgia; HADS = Hospital Anxiety and Depression Scale; IBS = irritable bowel syndrome; IBS-GSS = IBS Global Symptom Score; IBS-QoL = IBS Quality of Life Instrument; IBS-SS = IBS Symptom Severity cale: MADRS = Montoomery Asberra Depression Rating Scale: N = number of participants; PCS = Physical Component Summary; S = somatization disorder; SCL-8 = Symptom Checklist; SCL-90-R = Symptom Checklist 90 experimental group; FIQ = Fibromyalgia Impact chronic fatigue syndrome; Exp. Center for Epidemiological Studies depression inventory; CFS = Montgomery Asberg Depression Rating Scale; N = number of participants; PCS = Physical Component Summary; S = Ę = Brief Symptom Inventory; CES-D BSI doi:10.1371/journal.pone.0071834.t00 = Beck Depression Inventory; evised:

Data Extraction

Numerical data (means, sample sizes, and standard deviations) were extracted from the data for each study for pooled analysis. In order to make scales comparable, mean scores from scales scored in the opposite direction to those from the majority of the studies were inverted.

All studies were considered to have employed psychometrically valid self-report measures. Following Glombiewski et al. [19], the recommendations of The Initiative on Methods, Measurement and Pain Assessment in Clinical Trials (IMMPACT) were used as a guide regarding core outcome domains in clinical trials of pain treatments: pain, physical functioning, emotional functioning, global rating of self-improvement, and adverse events. The most common and comparable outcome measures from the included studies were also assessed, resulting in the following factors: symptom severity, considered to be the primary outcome measure as it was measured across the largest subset of studies, and is the most direct measure of treatment effectiveness; pain; quality of life; depression; and anxiety. Physical functioning was not assessed, as for fibromyalgia this would generally constitute the same measure as symptom severity (the Fibromyalgia Impact Questionnaire (FIO) is predominantly a score of physical functioning), and, while additional measures of physical function were sometimes presented, these were too diverse across studies to be reliably comparable. Table 1 gives details of the specific measures used in each study.

Data Analysis

Outcome measures were continuous; the standardised mean difference between experimental and control conditions was calculated for each study. Effect sizes were then calculated for all included studies overall, and for subgroups (diagnosis subgroup, comprising fibromyalgia, IBS, and CFS + general somatization disorders; separate analyses were performed for an additional treatment type subgroup for the primary outcome measure only, comprising MBSR, MCBT, and eclectic or nonspecified mindfulness-based therapy) separately. Hedges' g, a variation of Cohen's d which corrects for small-sample bias [20], and its 95% confidence interval was used to calculate pooled effect sizes reported as standardized mean difference (SMD).

Individual effect sizes were weighted by variance, and pooled across all studies, and for subgroups independently. For each subgroup and all studies overall, heterogeneity was considered high at $I^2 \ge 75\%$, moderate at $I^2 = 50\%$, and low at $I^2 \le 25\%$ (after [21]).

Subgroups were compared by testing for heterogeneity across subgroups rather than across studies. The presence of an overall intervention effect was tested. P-values of <0.05 were considered significant. Calculations were performed using RevMan, version 5.2 [22]. The magnitude of the effect size was interpreted using Cohen's recommendation, with a size of 0.2 considered small, 0.5 moderate, and 0.8 large [19].

Risk for publication bias was assessed using funnel plots.

Results

Of 67 records screened, 25 were included in the qualitative synthesis (systematic review) and 12 in the quantitative synthesis (meta-analysis) (see Figure 1 for flowchart). Those not included in the review were rejected because they did not explicitly include treatments with a mindfulness component, or were reviews or meta-analyses (though some these papers are referenced to provide background information). Table 2 outlines the studies included in the qualitative but not quantitative synthesis and the rationale.

Table 2. Characteristics of studies excluded from meta-analysis yet included in systematic review.

Study	Type	Reason for exclusion
Fors et al, 2002 [25]	FM	Drug trials, did not explicitly use mindfulness therapy
Kaplan et al, 1993 [24]	FM	Uncontrolled pilot study
Lush et al, 2009 [31]	FM	Not a clinical trial
Creamer et al, 2000 [28]	FM	Did not explicitly use mindfulness therapy
Weissbecker et al, 2002 [29]	FM	Same cohort as Sephton et al, 2007 [30]
Pauzano-Slamm, 2005 [45]	CFS	Insufficient information available
Surawy et al, 2005 [44]	CFS	Uncontrolled trials
Van Damme et al, 2006 [42]	CFS	Not a randomized controlled trial, did not explicitly use mindfulness therapy
Gaylord et al, 2009 [50]	IBS	Uncontrolled pilot study
Kearney et al, 2011 [52]	IBS	Uncontrolled pilot study
Ljotsson et al, 2010 [55]	IBS	Uncontrolled pilot study
Ljottson et al, 2011 [54]	IBS	Follow-up of previous study with same cohort
Fjorback et al, 2012 [9]	S	Alternative measures for existing study with same cohort

CFS = chronic fatigue syndrome; FM = fibromyalgia; IBS = irritable bowel syndrome; S = somatization disorder. doi:10.1371/journal.pone.0071834.t002

Systematic Review

Mindfulness for Fibromyalgia. Fibromyalgia is a chronic pain syndrome, the chief symptom of which is widespread pain with no clear medical cause [23]. Other symptoms associated with the condition include sleep disturbance, depression, and catastrophizing, all of which can potentially be treated with psychological therapies such as CBT or MBSR. Kaplan, Goldenberg, & Galvin-Nadeau [24], in an initial uncontrolled exploration of the effectiveness of MBT for fibromyalgia, found that 51% of a sample of 77 patients showed moderate or marked improvement following the treatment.

A study by Fors, Sexton, & Götestam [25] employed guided imagery techniques, similar in some regards to MBT (training attention on the pain), finding that pleasant, but not attentional imagery reduced pain. This study appears to somewhat contradict

the above finding, but did not explicitly use MBT, and included an additional drug trial (see Table 2). A subsequent study of the effects of guided imagery found that the treatment improved functioning and pain-management, but did not reduce pain levels [26]. A randomized controlled study of the effects of MBT on fibromyalgia, by Astin et al. [27], also reported negative findings; however, a similar study by Creamer, Singh, Hochberg, & Berman [28], which did not explicitly include a mindfulness component, found significant improvement in fibromyalgia patients following meditation and Qigong. Related studies by Weissbecker et al. [29] and Sephton et al. [30] found that MBT significantly improved fibromyalgia symptoms, compared to a control group (see Table 1). Following Sephton et al.'s [30] study, an experiment by Lush et al. [31] investigated psychophysiological correlates of

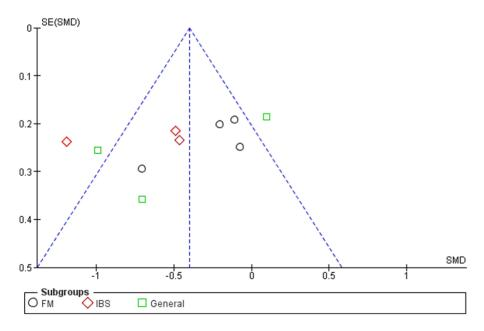


Figure 2. Funnel plot for pain. doi:10.1371/journal.pone.0071834.g002

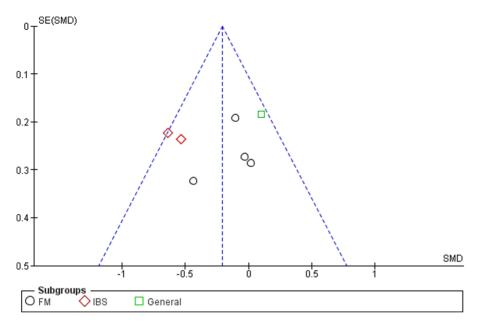


Figure 3. Funnel plot for symptom severity. doi:10.1371/journal.pone.0071834.g003

the effects of MBT, finding that MBSR was associated with reduced skin conductance level in participants with fibromyalgia.

Previous reviews and meta-analyses have explored the effectiveness of MBT for fibromyalgia. Baranowsky et al. [32] included Astin et al. [27] and Sephton et al.'s [30] studies in a non-meta-analytic review. The two studies together suggested small but significant positive effects in reduction of pain intensity and depression. The same two studies, plus one other [29] were included also in a review by Terhorst, Schneider, Goozdich, Kim, & Stilley [33]. In this case, the Astin et al. study [27] was pooled under movement-based therapies, as it employed a combination of mindfulness therapy and Qigong; Qigong has been shown to have independently reliable positive effects on fibromyalgia symptoms

[34–36]. The Sephton et al. [30] and Weissbecker et al. [29] studies were pooled under general "mind-body" therapies.

The most closely related meta-analysis to the present study was by Glombiewski et al. [19], who explored psychological treatments for fibromyalgia in general, including MBT as a subset. All psychological treatments were found to be equally effective at improving depression, while CBT and relaxation/biofeedback techniques outperformed other treatments in improving sleep disturbance. CBT outperformed other treatments in reducing pain intensity. However, only two of the twenty-three studies ([27,30]; see below) used mindfulness therapy; their findings were in opposition to each other.

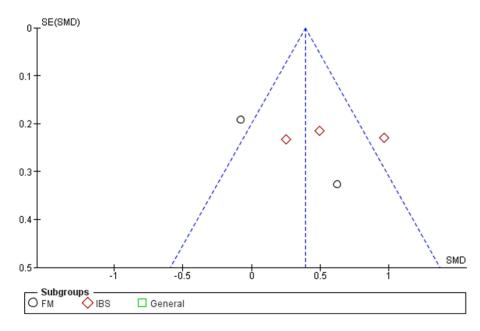


Figure 4. Funnel plot for quality of life. doi:10.1371/journal.pone.0071834.g004

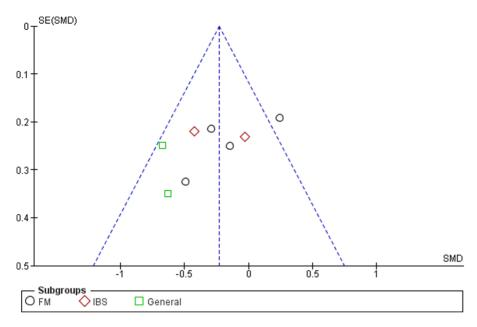


Figure 5. Funnel plot for depression. doi:10.1371/journal.pone.0071834.g005

An additional four recent studies [37–40] which employed MBT also demonstrated somewhat conflicting findings; three of which found significantly greater improvement in patients receiving mindfulness therapy compared to controls, while Schmidt et al. [40] reported no difference in improvement between mindfulness and control groups. However, as this study included an "active" control group rather than a waiting list, it is possible that the control group simply received equally effective treatment to mindfulness therapy; this negative finding does therefore not necessarily suggest that mindfulness based therapies are ineffective.

Mindfulness for Chronic Fatigue Syndrome. CFS is characterised by severe and debilitating fatigue, lasting for at least

six months, usually accompanied by significant impairments in physical, psychological, cognitive, and social functioning [41]. While Van Damme et al. [42] reported evidence for the effectiveness of acceptance in reducing symptom severity and distress, relatively few studies have directly explored the effectiveness of MBT in treating CFS, of which only one was fully controlled, and that was itself a pilot study [43]. However, Surawy, Roberts, & Silver [44] reported three exploratory studies which indicated significant and sustained improvements in subjective levels of fatigue, anxiety, depression, quality of life and physical functioning in patients given mindfulness training. Similarly, Pauzano-Slamm [45] reported cautious support for the efficacy

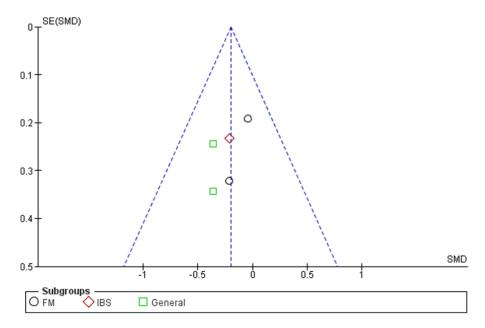


Figure 6. Funnel plot for anxiety. doi:10.1371/journal.pone.0071834.g006

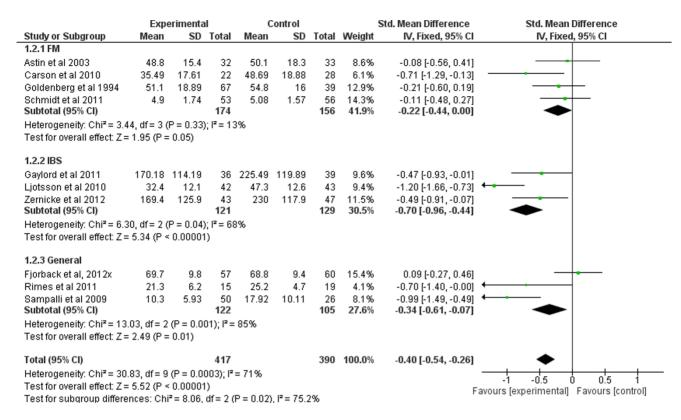


Figure 7. Forest plot showing the effect of mindfulness therapy on the symptom severity outcome measure. Standardised mean difference between experimental and control group indicates that the mindfulness-based therapy group showed significantly more improvement than the control group, overall. doi:10.1371/journal.pone.0071834.g007

	Experimental		(ontrol			Std. Mean Difference	Std. Mean Difference	
Study or Subgroup	Mean	SD	Total	Mean	SD	Total	Weight	IV, Fixed, 95% CI	IV, Fixed, 95% CI
1.6.1 MBSR									
Sampalli et al 2009	10.3	5.93	50	17.92	10.11	26	8.1%	-0.99 [-1.49, -0.49]	
Schmidt et al 2011	4.9	1.74	53	5.08	1.57	56	14.3%	-0.11 [-0.48, 0.27]	
Zernicke et al 2012	169.4	125.9	43	230	117.9	47	11.5%		
Subtotal (95% CI)			146			129	33.9%	-0.45 [-0.69, -0.20]	•
Heterogeneity: $Chi^2 = 7.3$	72, df = 2 (P = 0.023); $I^z = 74$	1%					
Test for overall effect: Z :	= 3.60 (P =	0.0003)							
1.6.2 MCBT									
Goldenberg et al 1994	51.1	18.89	67	54.8	16	39	12.9%	-0.21 [-0.60, 0.19]	
Ljotsson et al 2010	32.4	12.1	42	47.3	12.6	43	9.4%	-1.20 [-1.66, -0.73] 🛨	
Rimes et al 2011	21.3	6.2	15	25.2	4.7	19	4.1%	-0.70 [-1.40, -0.00]	
Subtotal (95% CI)			124			101	26.5%	-0.64 [-0.91, -0.36]	•
Heterogeneity: Chi² = 10	i.18, df = 2	(P = 0.0)	06); l² =	80%					
Test for overall effect: Z :	= 4.51 (P =	0.00001	1)						
1.6.3 Unspecified									
Astin et al 2003	48.8	15.4	32	50.1	18.3	33	8.6%	-0.08 [-0.56, 0.41]	
Carson et al 2010	35.49	17.61	22	48.69	18.88	28	6.1%	-0.71 [-1.29, -0.13]	
Fjorback et al, 2012x	69.7	9.8	57	68.8	9.4	60	15.4%	0.09 [-0.27, 0.46]	
Gaylord et al 2011	170.18	114.19	36	225.49	119.89	39	9.6%		
Subtotal (95% CI)			147			160	39.6%	-0.20 [-0.43, 0.02]	•
Heterogeneity: $Chi^2 = 7.0$	04, df = 3 (P = 0.07); l² = 57	'%					
Test for overall effect: Z :	= 1.75 (P =	0.08)							
Total (95% CI)			417			390	100.0%	-0.40 [-0.54, -0.26]	•
Heterogeneity: Chi² = 30	i.83, df = 9	(P = 0.0)	003); l²:	= 71%				_	-
Test for overall effect: Z :	•	•						F	-1 -0.5 0 0.5 1
Test for subaroup differe	,		•	P = 0.05	$1^2 = 66.0$	1%		Favo	ours [experimental] Favours [control

Figure 8. Forest plot showing the effect of type of mindfulness therapy on the symptom severity outcome measure. Standardised mean difference between experimental and control group indicates that the MBSR and MCBT subgroups showed significantly more improvement than the control group, whereas the eclectic/unspecified subgroup did not. doi:10.1371/journal.pone.0071834.g008

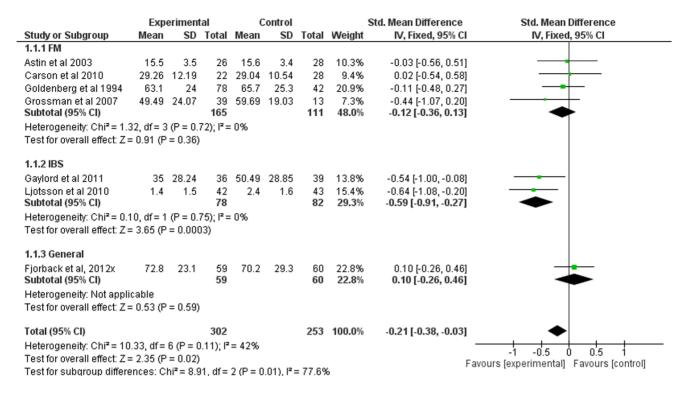


Figure 9. Forest plot showing the effect of mindfulness therapy on the pain outcome measure. Standardised mean difference between experimental and control group indicates that the mindfulness-based therapy group showed significantly more improvement than the control group, in only IBS. doi:10.1371/journal.pone.0071834.q009

	Expe	riment	al	(Control Std. Mean Difference				Std. Mean Difference
Study or Subgroup	Mean	SD	Total	Mean	SD	Total	Weight	IV, Fixed, 95% CI	IV, Fixed, 95% CI
1.3.1 FM									
Grossman et al 2007	103.69	27.05	39	86.86	25.96	13	9.8%	0.62 [-0.02, 1.26]	
Schmidt et al 2011	12.64	2.98	53	12.89	3.43	56	28.4%	-0.08 [-0.45, 0.30]	
Subtotal (95% CI)			92			69	38.2%	0.10 [-0.22, 0.43]	*
Heterogeneity: Chi² = 3.	.38, df = 1	(P = 0.0	07); I² =	70%					
Test for overall effect: Z	= 0.61 (P	= 0.54)							
1.3.2 IBS									
Gaylord et al 2011	74.99	15.14	36	70.92	17.4	39	19.4%	0.25 [-0.21, 0.70]	
Ljotsson et al 2010	72.8	19.9	42	52.9	21.2	43	19.8%	0.96 [0.51, 1.41]	_
Zernicke et al 2012	75	24.9	43	63.1	23.3	47	22.7%	0.49 [0.07, 0.91]	
Subtotal (95% CI)			121			129	61.8%	0.56 [0.31, 0.82]	•
Heterogeneity: Chi² = 4.	.95, df = 2	(P = 0.0	08); I² =	60%					
Test for overall effect: Z	= 4.34 (P	< 0.000	01)						
1.3.3 General									
Subtotal (95% CI)			0			0		Not estimable	
Heterogeneity: Not appl	licable								
Test for overall effect: N	ot applica	ıble							
Total (95% CI)			213			198	100.0%	0.39 [0.19, 0.59]	•
Heterogeneity: Chi² = 1:	3.16, df=	4 (P = 0)	.01); l²	= 70%				-	-1 -0.5 0 0.5 1
Test for overall effect: Z	= 3.79 (P	= 0.000)1)						-1 -0.5 0 0.5 1 Favours (control) Favours (experimer
Test for subgroup differ	ences: Cl	hi² = 4.8	3, df=	1 (P = 0	.03), l ^a :	= 79.3%	6		r avours (control) - r avours (experimen

Figure 10. Forest plot showing the effect of mindfulness therapy on the quality of life outcome measure. Standardised mean difference between experimental and control group indicates that the mindfulness-based therapy group showed significantly more improvement than the control group, in only IBS. doi:10.1371/journal.pone.0071834.g010

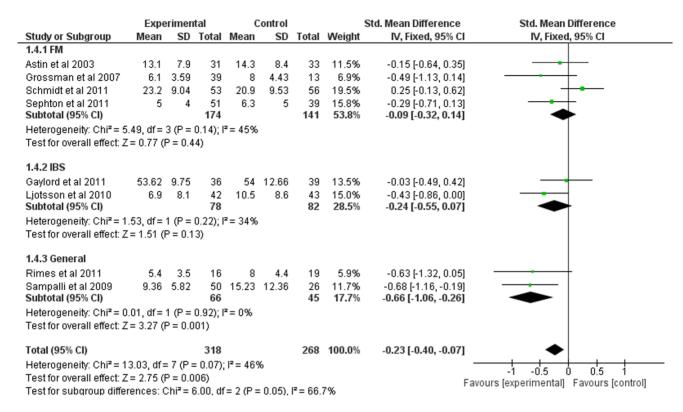


Figure 11. Forest plot showing the effect of mindfulness therapy on the depression outcome measure. Standardised mean difference between experimental and control group indicates that the mindfulness-based therapy group showed significantly more improvement than the control group, in only general somatization. doi:10.1371/journal.pone.0071834.g011

	Expe	rimen	tal	0	ontrol			Std. Mean Difference	Std. Mean Difference	
Study or Subgroup	Mean	SD	Total	Mean	SD	Total	Weight	IV, Fixed, 95% CI	IV, Fixed, 95% CI	
1.5.1 FM										
Grossman et al 2007	7.59	3.75	39	8.38	3.31	13	12.0%	-0.21 [-0.84, 0.42]		
Schmidt et al 2011	47.65	8.43	53	48	8.94	56	33.6%	-0.04 [-0.42, 0.34]		
Subtotal (95% CI)			92			69	45.6%	-0.09 [-0.41, 0.24]	-	
Heterogeneity: Chi² = 0.	21, df=	1 (P=	0.64); F	²=0%						
Test for overall effect: Z	= 0.52 (F	P = 0.6	0)							
1.5.2 IBS										
Gaylord et al 2011	51.14	8.82	36	53.2	10.12	39	23.0%	-0.21 [-0.67, 0.24]		
Subtotal (95% CI)			36			39	23.0%	-0.21 [-0.67, 0.24]		
Heterogeneity: Not appl	icable									
Test for overall effect: Z	= 0.92 (F	P = 0.3	6)							
1.5.3 General										
Rimes et al 2011	7.7	3.2	16	9.3	5.1	19	10.5%	-0.36 [-1.03, 0.31]		
Sampalli et al 2009	6.26	5.62	50	8.62	7.78	26	20.8%	-0.36 [-0.84, 0.11]	-	
Subtotal (95% CI)			66			45	31.4%	-0.36 [-0.75, 0.03]	•	
Heterogeneity: Chi ² = 0.	00, df=	1 (P=	0.99); ř	²=0%						
Test for overall effect: Z	= 1.82 (F	P = 0.0	7)							
Total (95% CI)			194			153	100.0%	-0.20 [-0.42, 0.02]	•	
Heterogeneity: Chi ² = 1.	37, df=	4 (P=	0.85); ř	²=0%					-1 -0.5 0 0.5 1	
Test for overall effect: Z	= 1.82 (F	P = 0.0	7)						avours [experimental] Favours [control]	
Test for subgroup differ				= 2 (P =	0.56), [l ² = 0%		Г	avours (experimental) Favours (control)	

Figure 12. Forest plot showing the effect of mindfulness therapy on the anxiety outcome measure. Standardised mean difference between experimental and control group indicates that the mindfulness-based therapy group had no statistically significant difference than the control group. doi:10.1371/journal.pone.0071834.g012

of a mindfulness-based program in improving anxiety, overall psychological distress, fatigue, and overall level of activity.

Mindfulness for Irritable Bowel Syndrome. IBS is a common disorder, estimated to affect 5–11% of the population [46]. Studies indicate that psychological treatments such as CBT, psychodynamic therapy, and hypnotherapy can be somewhat effective in ameliorating IBS symptoms [47]. However, improvement is moderate and inconsistent; IBS remains for most patients a chronic condition, and therefore mindfulness approaches, with their focus on acceptance and global change, has potential to be particularly efficacious [48]. This is indirectly supported by findings that pain catastrophizing accounts for 46% of the variance in suffering in IBS patients [49].

It is not surprising, therefore, that there is developing interest in the use of MBT to treat IBS. Gaylord et al. [50] devised a protocol for undertaking randomized control trials to determine efficacy, while Ljótsson, Andréewitch, et al. [51] and Kearney, McDermott, Martinez, & Simpson [52] conducted uncontrolled pilot studies, finding clinically significant and sustained improvements in outcome measures. Three studies [53–56] subsequently employed randomized controlled trials, all finding evidence for sustained improvement in IBS symptoms following MBT.

Mindfulness for Somatization Disorder (Nonspecified). In addition to the above, two studies [57–59] were conducted as controlled trials of MBT for general somatization disorder (i.e. patients with fibromyalgia, CFS, IBS and other related conditions were pooled into one treatment group). Both demonstrated significant and sustained improvement in clinical outcome measures following MBT.

Characteristics of Included Studies for Meta-Analysis

For meta-analysis, six studies included patients with fibromyalgia, three with IBS, one with CFS, and two with general or nonspecific somatization disorder (see figure 1). Table 1 gives the methods and findings for each of the included studies, organized by condition (FM, CFS, IBS, somatization), then alphabetically (by authors' last name).

In all studies, participants were predominantly female, and in more than half the studies, the entire sample was female. This may be taken to imply selection or sampling bias; however, it also reflects the greater proportion of women, compared to men, who are diagnosed with somatization disorders ([60] for CFS; [61] for IBS; [62] for fibromyalgia).

Publication Bias

Although the funnel plots for several outcomes were not fully symmetrical (see Figures 2–6), publication bias could not be concluded. This was partly due to the difficulty of interpreting funnel plots for such a small subset of studies, but also due to the presence of alternative explanatory factors: considerable heterogeneity (see below) and small effect sizes.

Mindfulness-Based Therapy for Symptom Severity (primary outcome measure)

Ten of the twelve studies included comparable measures of symptom severity. The SMD for symptom severity was small to moderate (-0.40, 95% CI: -0.54, -0.26), significantly in favor of the experimental group (Z = 5.52; p<0.001) (see Figure 3). Heterogeneity was moderately high ($I^2 = 71\%$).

Subgroup analyses indicated considerable heterogeneity between subgroups ($I^2 = 75\%$; heterogeneity was low or absent for fibromyalgia, moderate to high for the others). SMD was significantly in favor of the experimental group for fibromyalgia

(p = 0.05), IBS (p<0.001), and general somatization (p = 0.01) (see Figure 7).

As symptom severity was the primary outcome measure and included the largest subset of the studies, and as the experimental group was favored for all diagnosis subgroups for this outcome only, an additional subgroup analysis was conducted to compare the effects of different therapy types – MBSR, MCBT, and eclectic or nonspecific mindfulness-based therapy. Heterogeneity was moderate to high across subgroups ($I^2 = 66\%$). SMD was significantly in favor of the experimental group for MBSR and MCBT (both p<0.001), but nonsignificant for the eclectic/unspecified subgroup (p = 0.08) (see Figure 8).

Mindfulness-Based Therapy for Pain

Seven of the twelve studies included comparable measures of pain severity. The SMD for pain was small (-0.21, 95% CI: -0.37, -0.03), but significantly in favor of the experimental group (Z=2.31; p<0.05) (see Figure 2). Heterogeneity was moderate $(I^2=42\%)$.

Subgroup analyses indicated considerable heterogeneity between subgroups ($I^2 = 78\%$;). Heterogeneity was low or absent within all subgroups. SMD was significantly in favor of the experimental group for the IBS subgroup (p<0.001) only (see Figure 9).

Mindfulness-Based Therapy for Quality of Life

Five of the twelve studies included comparable measures of quality of life. The SMD for quality of life was small to moderate (0.39, 95% CI: 0.19, 0.59), significantly in favor of the experimental group (Z = 3.79; p<0.001) (see Figure 4). Heterogeneity was high ($I^2 = 71\%$).

Subgroup analyses indicated considerable heterogeneity between subgroups ($I^2 = 79\%$; heterogeneity was high within all subgroups). SMD was significantly in favor of the experimental group for the IBS subgroup (p<0.001) only (see Figure 10).

Mindfulness-Based Therapy for Depression

Eight of the twelve studies included comparable measures of depression. The SMD for depression was small overall (-0.23, 95% CI: -0.40, -0.07), but significant in favor of the experimental group (Z=2.75; p<0.01) (see Figure 5). Heterogeneity was moderate ($I^2=67\%$).

Subgroup analyses indicated considerable heterogeneity between subgroups ($I^2 = 67\%$; heterogeneity was moderate for fibromyalgia and IBS, absent for the general somatisation group). SMD was significantly in favor of the experimental group for the general somatization subgroup (p = 0.01) only (see Figure 11).

Mindfulness-Based Therapy for Anxiety

Five of the twelve studies included comparable measures of anxiety. The SMD for anxiety was small overall (-0.20, 95% CI: -0.42, 0.02), showing a borderline significant trend in favor of the experimental group (Z=1.82; p=0.07) (see Figure 6). Heterogeneity was absent ($I^2=0$).

Subgroup analyses indicated no heterogeneity between or within subgroups. SMD was not significantly different in the experimental group versus control (FM p = 0.60, IBS 0.36, general somatization p = 0.07) (see Figure 12).

Discussion

An overall small to moderate effect of MBT (including MBSR, MBCT, and other protocols, including movement-based therapies with mindfulness components) on somatization disorders was

found compared to controls (i.e. wait list, education/support). Specifically, MBT appeared efficacious in reducing pain, symptom severity, depression, and anxiety, and improving quality of life.

The effectiveness of MBT appeared to vary according to diagnosis. For patients with fibromyalgia, only the primary outcome measure, symptom severity, appeared to be reduced, with borderline significance. Effects were clearer for IBS – improvement in quality of life, pain, and symptom severity were all found. For the CFS/general somatization group, symptom severity, depression, and anxiety appeared to be improved by MBT

The only outcome for which improvement was found across all subgroups was symptom severity; this may reflect a less reliable, or diagnosis dependent, efficacy of MBT for the other aspects, or an artefact of the outcome measures used. Subgroup analysis for different therapy types indicated that the more clearly delineated and formal approaches – MBSR and MCBT – were effective.

Study Limitations

There are several limitations of the present meta-analysis. Firstly, only a small number of studies were ultimately included. However, those that were included met fairly rigorous criteria. All were randomized controlled trials, with a suitable control condition. The small sample size in a number of the studies was compensated for by the use of Hedges' g; nonetheless, for some outcomes, and some subgroups, only an extremely small number studies fulfilled the criteria. Only limited conclusions can therefore be drawn.

A second limitation is that of heterogeneity, which was high in the present study; however, this was to a large extent due to differences between subgroups, which represent an interesting avenue for further study. Heterogeneity within subgroups was also present to some degree, and may reflect differences between measurement scales. This is a particular concern in the case of the quality of life, depression, and anxiety outcome measures: in some cases (for the IBS studies in particular) these factors were measured specifically in the context of the somatization disorder, while in other cases, general quality of life, depression, and anxiety were measured. It is interesting in light of this that MBT appeared to influence quality of life only for IBS patients, as quality of life was exclusively measured as relating to IBS symptoms for these studies.

Heterogeneity between individual studies is not unexpected given the complexity of somatization disorders and the variability of MBT programs – efficacy can be expected to vary due to a variety of factors, such as the ability of the patient to fully participate in the treatment, the severity of their condition, the presence of comorbid disorders, and the effectiveness of the teacher. Clearer diagnostic criteria for somatization disorders, and a greater understanding of their complexity, may be helpful in identifying the factors underlying heterogeneity (see conclusions below).

References

- Kabat-Zinn J (2003) Mindfulness-Based Interventions in Context: Past, Present, and Future. Clinical Psychology: Science and Practice 10: 144–156.
- Kabat-Zinn J (1990) Full catastrophe living: Using the wisdom of your body and mind to face stress, pain, and illness: Delta.
- Keng SL, Smoski MJ, Robins CJ (2011) Effects of mindfulness on psychological health: a review of empirical studies. Clin Psychol Rev 31: 1041–1056.
- Kabat-Zinn J (1982) An outpatient program in behavioral medicine for chronic pain patients based on the practice of mindfulness meditation: theoretical considerations and preliminary results. Gen Hosp Psychiatry 4: 33–47.
- Hölzel BK, Lazar SW, Guard T, Schuman-Olivier Z, Vago DR, et al. (2011) How Does Mindfulness Meditation Work? Proposing Mechanisms of Action From a Conceptual and Neural Perspective. Perspectives on Psychological Science 6: 537–559.

Another issue is that of bias; in all studies the sample was predominantly, sometimes exclusively, female. Although, as has been argued above, this is to some extent a natural consequence of the differences in prevalence of somatization disorders between males and females, there remains the possibility of selection and/or sampling bias. In addition, while publication bias could not be unambiguously concluded, nor could it be ruled out as at least a partial cause of the asymmetrical funnel plots found for most outcomes.

Conclusions

Patients with somatization disorder represent a significant financial challenge to the health service, as symptoms are often intractable and long-term care may be required. MBT is a low-cost intervention which has the potential to improve the quality of life of such patients, and reduce the burden on the health service. Some patients may require long-term, multifaceted treatment, of which, it is suggested, MBT is likely to make an effective component. An understanding of the complex neurobiological, psychological, and social causes of somatization disorder, to improve diagnostic accuracy and therefore the capacity to develop a treatment plan tailored to the needs of each patient, is essential.

While the present meta-analysis indicates that MBTs are potentially useful in managing the symptoms of somatization disorder, effect sizes are small, and results remain somewhat ambiguous; the clearest findings are for IBS, for which mindfulness therapies improved pain, symptom severity, and quality of life, though not depression or anxiety. The latter appeared to improve only in the CFS/general group. In addition, formalised approaches - MBSR and MCBT - appear to be more clearly effective in reducing treatment severity than eclectic/nonspecified approaches, which did not achieve significant efficacy as a subgroup in this study. Further randomized controlled studies are recommended, preferably separately by type of diagnosis (fibromyalgia, IBS, CFS) in order to further elucidate subgroup differences, and establish whether MBTs are more clearly effective for particular outcomes in specific subgroups. For the same reason, future reviews and meta-analyses may wish to avoid pooling across subtypes of somatization disorder.

Supporting Information

Checklist S1 Preferred Reporting Items for Systematic Reviews and Meta-Analyses (PRISMA) checklist. (RTF)

Author Contributions

Conceived and designed the experiments: SEL KLS. Performed the experiments: SEL KLS. Analyzed the data: SEL KLS. Contributed reagents/materials/analysis tools: SEL KLS. Wrote the paper: SEL KLS.

- Teasdale JD, Segal Z, Williams JM (1995) How does cognitive therapy prevent depressive relapse and why should attentional control (mindfulness) training help? Behav Res Ther 33: 25–39.
- Teasdale JD, Segal ZV, Williams JM, Ridgeway VA, Soulsby JM, et al. (2000) Prevention of relapse/recurrence in major depression by mindfulness-based cognitive therapy. J Consult Clin Psychol 68: 615–623.
- Segal ZV, Williams JMG, Teasdale JD (2001) Mindfulness-Based Cognitive Therapy for Depression: A New Approach to Preventing Relapse: The Guilford Press
- Fjorback LO, Walach H (2012) Meditation Based Therapies A Systematic Review and Some Critical Observations. Religions 3: 1–18.

- Mars TS, Abbey H (2010) Mindfulness meditation practise as a healthcare intervention: A systematic review. International Journal of Osteopathic Medicine 13: 56–66.
- Morley S, Eccleston C, Williams A (1999) Systematic review and meta-analysis
 of randomized controlled trials of cognitive behaviour therapy and behaviour
 therapy for chronic pain in adults, excluding headache. Pain 80: 1–13.
- Turner JA, Holtzman S, Mancl L (2007) Mediators, moderators, and predictors
 of therapeutic change in cognitive-behavioral therapy for chronic pain. Pain
 127: 276–286.
- Veehof MM, Oskam MJ, Schreurs KM, Bohlmeijer ET (2011) Acceptancebased interventions for the treatment of chronic pain: a systematic review and meta-analysis. Pain 152: 533–542.
- Lipowski ZJ (1988) Somatization: the concept and its clinical application. Am J Psychiatry 145: 1358–1368.
- Kroenke K, Swindle R (2000) Cognitive-behavioral therapy for somatization and symptom syndromes: a critical review of controlled clinical trials. Psychother Psychosom 69: 205–215.
- Déary V, Chalder T, Sharpe M (2007) The cognitive behavioural model of medically unexplained symptoms: a theoretical and empirical review. Clin Psychol Rev 27: 781–797.
- 17. White PD, Goldsmith KA, Johnson AL, Potts L, Walwyn R, et al. (2011) Comparison of adaptive pacing therapy, cognitive behaviour therapy, graded exercise therapy, and specialist medical care for chronic fatigue syndrome (PACE): a randomised trial. Lancet 377: 823–836.
- Liberati A, Altman DG, Tetzlaff J, Mulrow C, Gotzsche PC, et al. (2009) The PRISMA statement for reporting systematic reviews and meta-analyses of studies that evaluate health care interventions: explanation and elaboration. PLoS Med 6: e1000100.
- Glombiewski JA, Sawyer AT, Gutermann J, Koenig K, Rief W, et al. (2010) Psychological treatments for fibromyalgia: a meta-analysis. Pain 151: 280–295.
- Hedges LV, Olkin I (1984) Nonparametric estimators of effect size in metaanalysis. Psychological Bulletin 96: 573–580.
- Higgins JP, Thompson SG, Deeks JJ, Altman DG (2003) Measuring inconsistency in meta-analyses. BMJ 327: 557–560.
- Collaboration C (2008) Review Manager (RevMan). Copenhagen: The Nordic Cochrane Centre.
- Wolfe F, Smythe HA, Yunus MB, Bennett RM, Bombardier C, et al. (1990) The American College of Rheumatology 1990 Criteria for the Classification of Fibromyalgia. Report of the Multicenter Criteria Committee. Arthritis Rheum 33: 160-179
- Kaplan KH, Goldenberg DL, Galvin-Nadeau M (1993) The impact of a meditation-based stress reduction program on fibromyalgia. Gen Hosp Psychiatry 15: 284–289.
- Fors EA, Sexton H, Gotestam KG (2002) The effect of guided imagery and amitriptyline on daily fibromyalgia pain: a prospective, randomized, controlled trial. J Psychiatr Res 36: 179–187.
- Menzies V, Taylor AG, Bourguignon C (2006) Effects of guided imagery on outcomes of pain, functional status, and self-efficacy in persons diagnosed with fibromyalgia. J Altern Complement Med 12: 23–30.
- Astin JA, Berman BM, Bausell B, Lee WL, Hochberg M, et al. (2003) The
 efficacy of mindfulness meditation plus Qigong movement therapy in the
 treatment of fibromyalgia: a randomized controlled trial. J Rheumatol 30: 2257

 2262.
- Creamer P, Singh BB, Hochberg MC, Berman BM (2000) Sustained improvement produced by nonpharmacologic intervention in fibromyalgia: results of a pilot study. Arthritis Care Res 13: 198–204.
- Weissbecker I, Salmon P, Studts JL, Floyd AR, Dedert EA, et al. (2002) Mindfulness-Based Stress Reduction and Sense of Coherence Among Women with Fibromyalgia. Journal of Clinical Psychology in Medical Settings 9: 297– 307
- Sephton SE, Salmon P, Weissbecker I, Ulmer C, Floyd A, et al. (2007) Mindfulness meditation alleviates depressive symptoms in women with fibromyalgia: results of a randomized clinical trial. Arthritis Rheum 57: 77–85.
- Lush E, Salmon P, Floyd A, Studts JL, Weissbecker I, et al. (2009) Mindfulness meditation for symptom reduction in fibromyalgia: psychophysiological correlates. J Clin Psychol Med Settings 16: 200–207.
- 32. Baranowsky J, Klose P, Musial F, Hauser W, Dobos G, et al. (2009) Qualitative systemic review of randomized controlled trials on complementary and alternative medicine treatments in fibromyalgia. Rheumatol Int 30: 1–21.
- Terhorst L, Schneider MJ, Kim KH, Goozdich LM, Stilley CS (2011) Complementary and alternative medicine in the treatment of pain in fibromyalgia: a systematic review of randomized controlled trials. J Manipulative Physiol Ther 34: 483–496.
- 34. Haak T, Scott B (2008) The effect of Qigong on fibromyalgia (FMS): a controlled randomized study. Disabil Rehabil 30: 625–633.
- Lynch M, Sawynok J, Hiew C, Marcon D (2012) A randomized controlled trial of qigong for fibromyalgia. Arthritis Res Ther 14: R178.
- Mannerkorpi K, Arndorw M (2004) Efficacy and feasibility of a combination of body awareness therapy and qigong in patients with fibromyalgia: a pilot study. J Rehabil Med 36: 279–281.
- Carson JW, Carson KM, Jones KD, Bennett RM, Wright CL, et al. (2010) A
 pilot randomized controlled trial of the Yoga of Awareness program in the
 management of fibromyalgia. Pain 151: 530–539.

- Goldenberg DL, Kaplan KH, Nadeau MG, Brodeur C, Smith S, et al. (1994) A Controlled Study of a Stress-Reduction, Cognitive-Behavioral Treatment Program in Fibromyalgia. Journal of Musculoskeletal Pain 2: 53–66.
- Grossman P, Tiefenthaler-Gilmer U, Raysz A, Kesper U (2007) Mindfulness training as an intervention for fibromyalgia: evidence of postintervention and 3year follow-up benefits in well-being. Psychother Psychosom 76: 226–233.
- Schmidt S, Grossman P, Schwarzer B, Jena S, Naumann J, et al. (2011) Treating fibromyalgia with mindfulness-based stress reduction: results from a 3-armed randomized controlled trial. Pain 152: 361–369.
- Fukuda K, Straus SE, Hickie I, Sharpe MC, Dobbins JG, et al. (1994) The chronic fatigue syndrome: a comprehensive approach to its definition and study. International Chronic Fatigue Syndrome Study Group. Ann Intern Med 121: 053-059
- Van Damme S, Crombez G, Van Houdenhove B, Mariman A, Michielsen W (2006) Well-being in patients with chronic fatigue syndrome: the role of acceptance. J Psychosom Res 61: 595–599.
- 43. Rimes KA, Wingrove J (2011) Mindfulness-Based Cognitive Therapy for People with Chronic Fatigue Syndrome Still Experiencing Excessive Fatigue after Cognitive Behaviour Therapy: A Pilot Randomized Study. Clin Psychol Psychother.
- 44. Surawy C, Roberts J, Silver A (2005) The Effect of Mindfulness Training on Mood and Measures of Fatigue, Activity, and Quality of Life in Patients with Chronic Fatigue Syndrome on a Hospital Waiting List: A Series of Exploratory Studies. Behavioural and Cognitive Psychotherapy 33: 103–109.
- Pauzano-Slamm NM (2004) Mindfulness Meditation for Chronic Fatique Syndrome: A Controlled Trial. Hempstead, NY: Hofstra University.
- Spiller R, Aziz Q, Creed F, Emmanuel A, Houghton L, et al. (2007) Guidelines on the irritable bowel syndrome: mechanisms and practical management. Gut 56: 1770–1798.
- Blanchard EB (2005) A Critical Review of Cognitive, Behavioral, and Cognitive Behavioral Therapies for Irritable Bowel Syndrome. Journal of Cognitive Psychotherapy 192: 101–123.
- Naliboff BD, Frese MP, Rapgay L (2008) Mind/Body psychological treatments for irritable bowel syndrome. Evid Based Complement Alternat Med 5: 41–50.
- Lackner JM, Quigley BM, Blanchard EB (2004) Depression and abdominal pain in IBS patients: the mediating role of catastrophizing. Psychosom Med 66: 435– 441.
- Gaylord SA, Whitehead WE, Coble RS, Faurot KR, Palsson OS, et al. (2009) Mindfulness for irritable bowel syndrome: protocol development for a controlled clinical trial. BMC Complement Altern Med 9: 24.
- Ljotsson B, Andreewitch S, Hedman E, Ruck C, Andersson G, et al. (2010)
 Exposure and mindfulness based therapy for irritable bowel syndrome—an open pilot study. J Behav Ther Exp Psychiatry 41: 185–190.
- Kearney DJ, McDermott K, Martinez M, Simpson TL (2011) Association of participation in a mindfulness programme with bowel symptoms, gastrointestinal symptom-specific anxiety and quality of life. Aliment Pharmacol Ther 34: 363– 373.
- Gaylord SA, Palsson OS, Garland EL, Faurot KR, Coble RS, et al. (2011) Mindfulness training reduces the severity of irritable bowel syndrome in women: results of a randomized controlled trial. Am J Gastroenterol 106: 1678–1688.
- Ljotsson B, Hedman E, Lindfors P, Hursti T, Lindefors N, et al. (2011) Longterm follow-up of internet-delivered exposure and mindfulness based treatment for irritable bowel syndrome. Behav Res Ther 49: 58–61.
- Ljotsson B, Falk L, Vesterlund AW, Hedman E, Lindfors P, et al. (2010) Internet-delivered exposure and mindfulness based therapy for irritable bowel syndrome—a randomized controlled trial. Behav Res Ther 48: 531–539.
- Zernicke KA, Campbell TS, Blustein PK, Fung TS, Johnson JA, et al. (2012) Mindfulness-Based Stress Reduction for the Treatment of Irritable Bowel Syndrome Symptoms: A Randomized Wait-list Controlled Trial. Int J Behav Med.
- Fjorback LO, Arendt M, Ornbol E, Walach H, Rehfeld E, et al. (2013) Mindfulness therapy for somatization disorder and functional somatic syndromes: randomized trial with one-year follow-up. J Psychosom Res 74: 31–40.
- 58. Fjorback LO, Carstensen T, Arendt M, Ornbol E, Walach H, et al. (2013) Mindfulness therapy for somatization disorder and functional somatic syndromes: analysis of economic consequences alongside a randomized trial. I Psychosom Res 74: 41-48.
- Sampalli T, Berlasso E, Fox R, Petter M (2009) A controlled study of the effect of a mindfulness-based stress reduction technique in women with multiple chemical sensitivity, chronic fatigue syndrome, and fibromyalgia. J Multidiscip Healthc 2: 53–59.
- Wessely S, Chalder T, Hirsch S, Wallace P, Wright D (1997) The prevalence and morbidity of chronic fatigue and chronic fatigue syndrome: a prospective primary care study. Am J Public Health 87: 1449–1455.
- Hungin AP, Chang L, Locke GR, Dennis EH, Barghout V (2005) Irritable bowel syndrome in the United States: prevalence, symptom patterns and impact. Aliment Pharmacol Ther 21: 1365–1375.
- Wolfe F, Ross K, Anderson J, Russell IJ, Hebert L (1995) The prevalence and characteristics of fibromyalgia in the general population. Arthritis Rheum 38: 19–28.